

PATCHRUNNER Vertical Cable Manager

INSTALLATION INSTRUCTIONS V00028BV_01

© Panduit Corp. 2015

PART NUMBERS

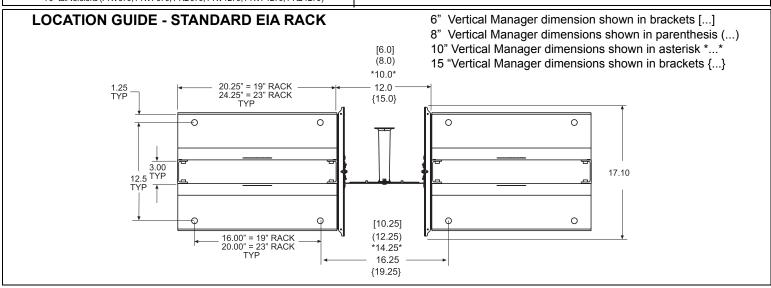
VERTICAL CABLE MANAGEMENT		DUAL HINGED
Dual Sided	Single Sided	DOORS
PRV15	PRVF15	PRD15
PRV12	PRVF12	PRD12
PRV10	PRVF10	PRD10
PRV8	PRVF8	PRD8
PRV6	PRVF6	PRD6

All PatchRunner Managers and Dual Hinged Doors are available in 96" tall versions (PRV**96, PRVF**96, and PRD**96) **= 6,8,10,12,or 15 inch wide

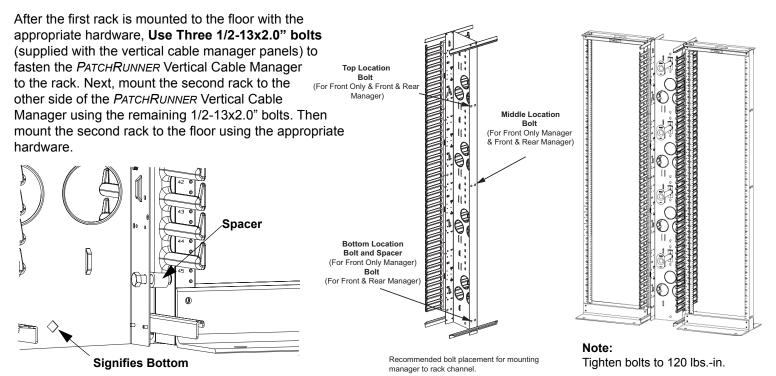
6 inch and 12 inch wide PatchRunner Managers and Dual Hinged Doors are also available in 79" tall versions (PRV679, PRVF679, PRD679, PRV1279, PRVF1279, PRD1279)

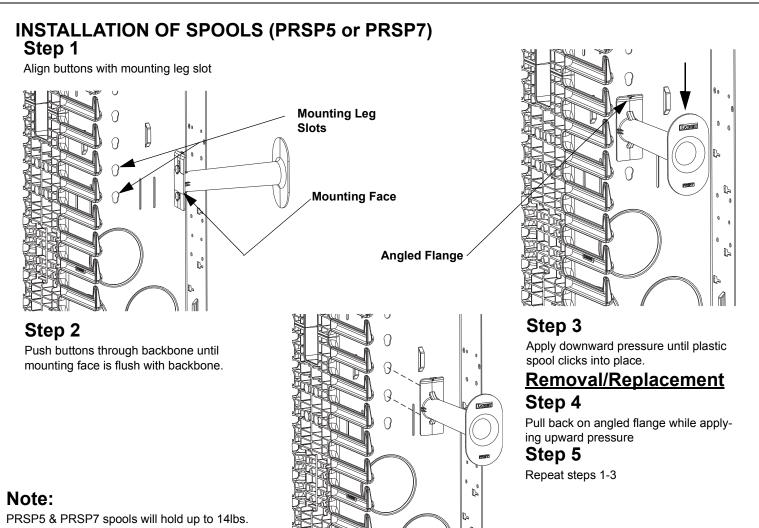
CONTENTS

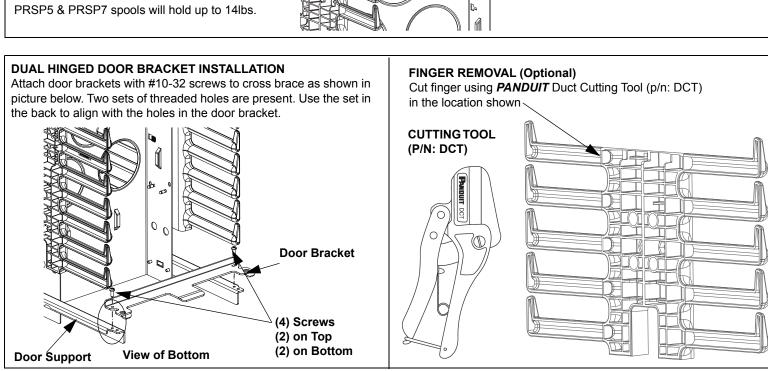
- (1) PATCHRUNNER Vertical Cable Manager
- (6) 1/2-13 Hex Nuts
- (6) 1/2-13x2.0" Bolts
- (12) Washers for 1/2-13 bolts
- (4) Spools
- (2) .91 long 1/2-13 Bolt Spacers
- * Spools sold separately for PRV6 & PRVF6



Center Mounting of a PATCHRUNNER on Standard EIA Rack







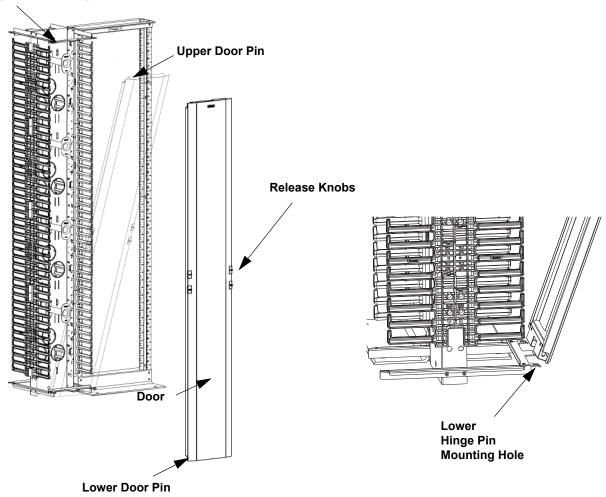
INSTALLATION INSTRUCTIONS V00028BV_01

DUAL HINGED DOOR INSTALLATION (PRDXX)

Align lower pins with lower hinge pin mounting holes. Squeeze release knobs together, then align upper door pins with upper hinge pin mounting holes. Release pressure on the release knobs to set door in place.

NOTE: PatchRunner Enhanced Door (PED) can be installed on PRV managers. See PatchRunner Enhanced Door (PED) Installation Instructions for mounting.

Upper Hinge Pin Mounting Hole

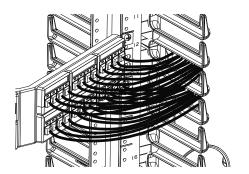


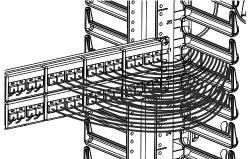
Note: For cleaning PANDUIT recommends using 'SIMPLE GREEN' all-purpose cleaner (or local equivalent) and a lint free cloth

ROUTING CABLE

Patch Panels Through PATCHRUNNER Vertical Cable Manager

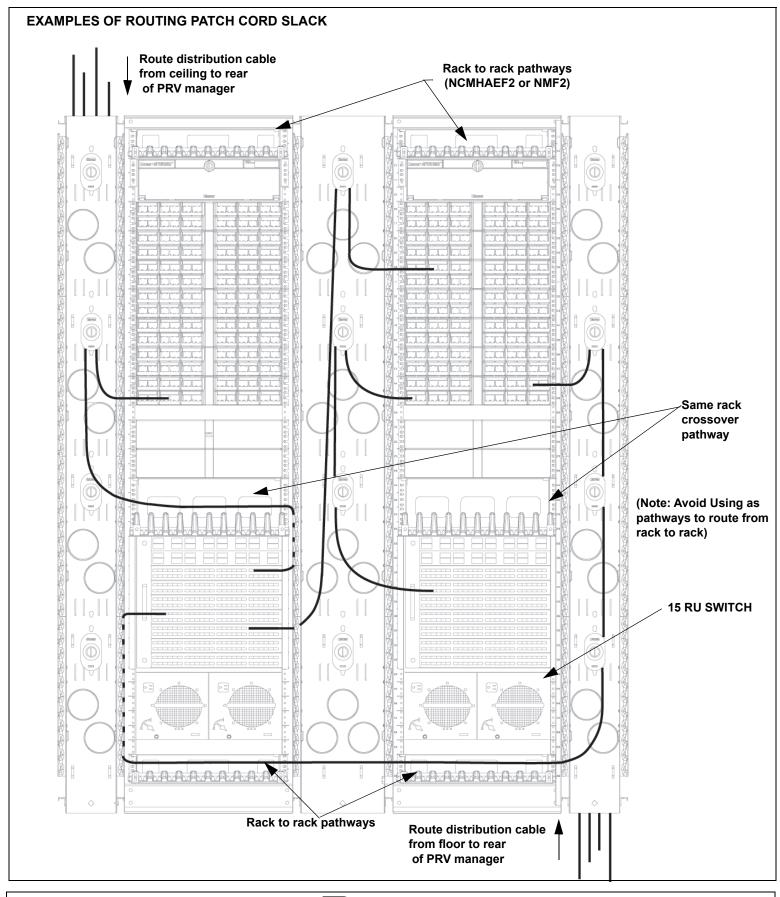
Route cables through fingers of PATCHRUNNER Vertical Manager maintaining cable bend radii. Use a slot on the PATCHRUNNER Vertical Cable Manager that is the same height as the patch panel. Proper routing for angled patch panel and flat patch panel shown below.





Angled Patch Panel Detail

Flat Patch Panel Detail



For instuctions in Local Languages and Technical Support:

www.panduit.com/resources/install_maintain.asp



E-mail: techsupport@panduit.com Phone: (866) 405-6654