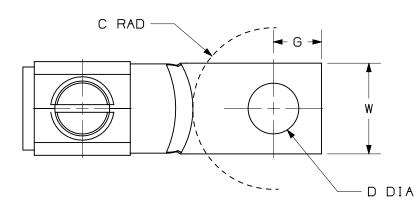
2

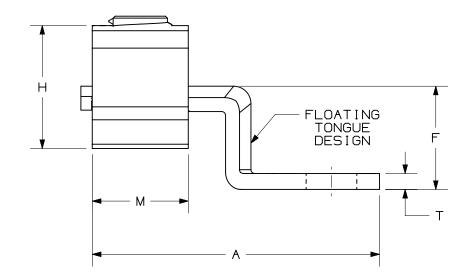
THIS COPY IS PROVIDED ON A RESTRICTED BASIS AND IS NOT TO BE USED IN ANY WAY DETRIMENTAL TO THE INTERESTS OF PANDUIT CORP.





NOTES:

1. MATERIAL: BODY - COPPER SCREW - STEEL, ZINC PLATED 2. cULus LISTED FOR USE UP TO 600V & TEMPERATURE RATED 90°C (AL9CU) 3. RATED FOR USE WITH COPPER STRANDED CODE CONDUCTOR ONLY. 4. PARTS ARE ROHS COMPLIANT 5. SEE PACKAGING LABEL FOR TIGHTENING TORQUE INFORMATION




В

 $\langle -$

Α

B-SIZE CUSTOMER

PART NUMBER	WIRE RANGE COPPER/ALUMINUM	CURRENT RATING - AMPS		PACKAGING QUANTITY	DIMENSIONS - IN [mm] ±.02[.5]									HEX
					A	D DIA	W	G	С	Т	F	Н	М	KEY
CB70-14-190	#8 AWG - #2 AWG (1) #8 AWG WITH (1) #4 AWG (1) #8 AWG WITH (1) #6 AWG		1/4	190	1.56 [39.5]	.26 [6.7]	.47 [12.0]	.25 [6.4]	.47 [11.9]	.08 [2.1]	.56 [14.2]	.64 [16.3]	.50 [12.7]	SLOTTTED SCREWDRIVER
CB175-38-L	#4 AWG - 3/0 AWG	175	3/8	50	2.20 [55.9]	.39 [10.0]	.75 [19.0]	.43 [11.0]	.63 [16.0]	.16 [4.0]	.79 [20.0]	1.04 [26.5]	.71 [18.0]	3/16



2

1

6. DIMENSIONS IN BRACKETS ARE MILLIMETERS



B

Δ

PART NUMBER