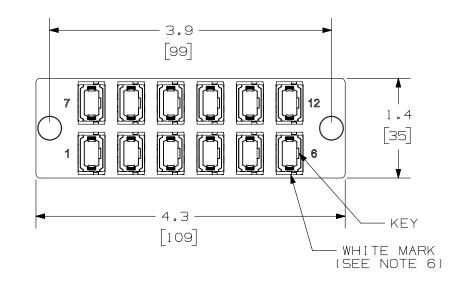
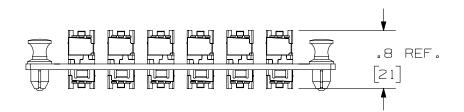
THIS COPY IS PROVIDED ON A RESTRICTED BASIS AND IS NOT TO BE USED IN ANY WAY DETRIMENTAL TO THE INTERESTS OF PANDUIT CORP.



2

DUST PLUGS NOT SHOWN FOR CLARITY

В



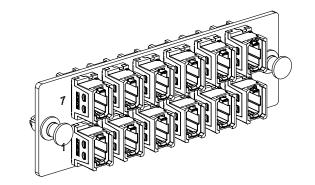
NOTES:

- 1. SEE CURRENT CATALOG FOR PART NUMBER SUFFIXES TO INDICATE COLOR AND/OR PACKAGE QUANTITIES.
- 2. SEE CATALOG FOR COMPLETE LIST OF PARTS APPLICABLE FOR USE WITH THIS PRODUCT.
- 3. MATERIALS:
  - A. PLATE: C.R.S. POWDER COATED. B. ADAPTER: COMPOSITE WITH METAL CLIP.
  - C. ALL MATERIALS USED MEET THE MATERIAL RESTRICTIONS OF ROHS, (EUROPEAN DIRECTIVE 2011/65/EC ON THE RESTRICTION OF HAZARDOUS SUBSTANCES) AS PROPOSED BY THE ROHS TECHNICAL ADAPTATION COMMITTEE.

B

А

- 4. ADAPTERS ARE SUPPLIED WITH TWO DUST PLUGS.
- 5. DIMENSIONS IN BRACKETS ARE METRIC.
- 6. WHITE MARK ON MPO ADAPTER CORRELATES TO FIRST FIBER ON INSTALLED MPO CONNECTOR.



								TITLE					
								12 POSITION HO			)rizontal		
A								MPO FIBER ADAP					
								CUSTOMER DRA				WING	
								ITEM REVISION NAME					
								13F227AN/00					
								DATASET FILE NAME 13F227AN_DC/00A		PANDUIT			
								UNLESS OTHERWISE SPECIFIED, DIMENSIONAL TOLERANCES ARE: IN [mm]			PART NO.		
										.XXX ±	.010 [0.3]	FAPH1224RDMPO	
										ANGLES ±			
	00	10 00 10	DON					1 Г	$\neg \Leftrightarrow$	TU	IRD ANGLE	DRAWING NUMBER:	
	00	10-08-13	BSN	MJM		RELEASED TO PRODUCTION	13F227AN-DC	1 1			OJECTION	13F227AN-DC	2
								DRAWN BY	DATE	СНК	SCALE		SIZE
	REV	DATE	BY	СНК	APR	DESCRIPTION	ECN	BSN	10-08-13	MLW	NONE	SHT 1 OF 1	A
	2								1	-	1		1