

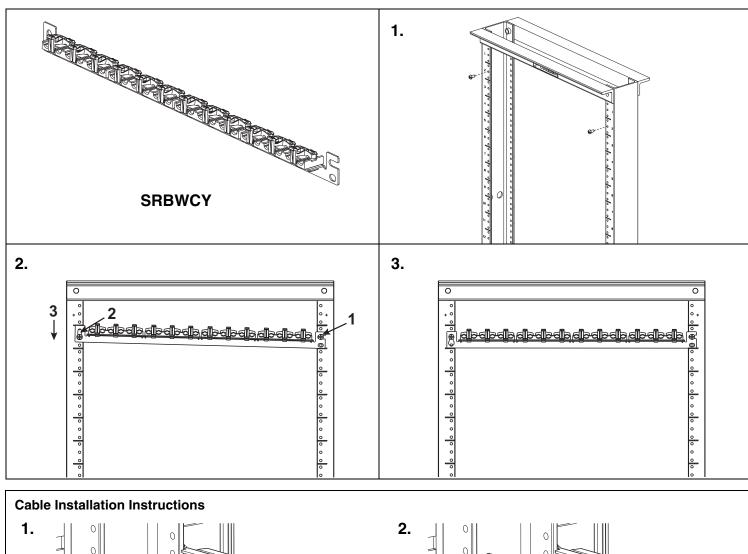
Strain Relief Bar with Clips

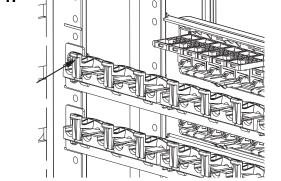
Part Number: SRBWCY

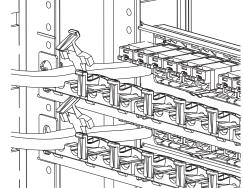
© Panduit Corp. 2014

INSTALLATION INSTRUCTIONS

PN361D



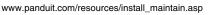




Note:

Install copper cable in typical fashion allowing for adequate slack to run over the strain relief clips. Once the cable is positioned in the clip, press the strain relief clip down until snug. The design of each clip is such that at no time should a clip be twisted. The living hinge design can separate and develop cracks or fractures if twisted to the right or left.

For Instructions in Local Languages and Technical Support:





E-mail: techsupport@panduit.com

Phone: 866-405-6654

Page 1 of 1