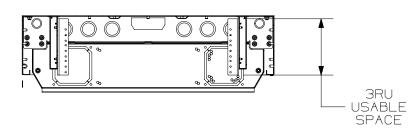


THIS COPY IS PROVIDED ON A RESTRICTED BASIS AND IS NOT TO BE USED IN ANY WAY DETRIMENTAL TO THE INTERESTS OF PANDUIT CORP.

•••••



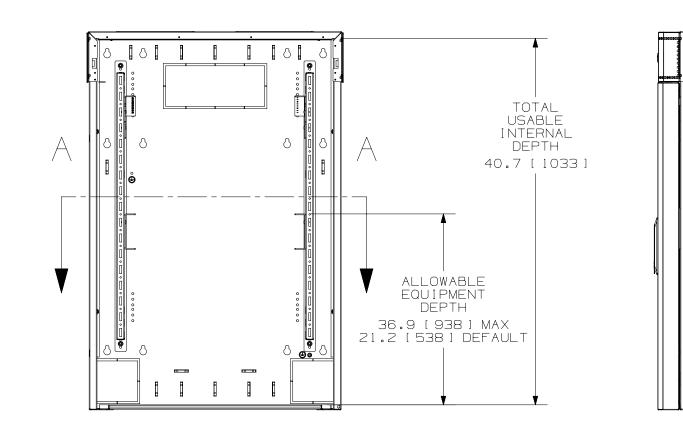
SECTION A-A

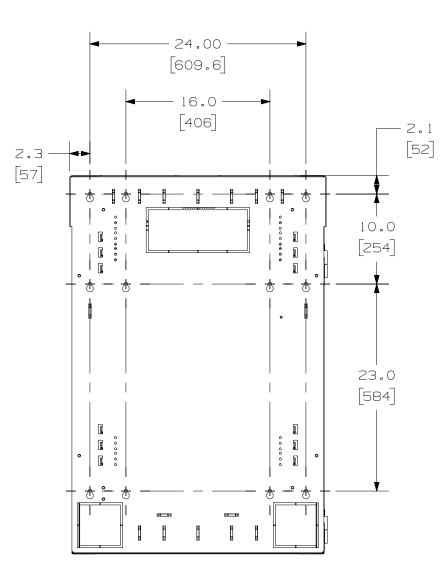
B

A

CUSTOMER

SIZE





							CUSTOMER DRAWING					
							TTEM REVISION NAME 00490EAA/02				25	
							DATASET FILE NAME 00490EAA_DC/02A				Pandi	
										RD ANGLE		
							MATERIAL		-		DRAWING NUMBER	
02A	3-17-20	TWV	KZU	BETL	SEE SHEET ONE FOR REVISIONS	M09000LH	STEEL			00490EAA-DC		
REV	DATE	ΒY	СНК	APR	DESCRIPTION	ECN	DRAWN BY	DATE 3-17-20	снк KZU	SCALE NONE	SHEET 2 OF 3	B
						•	1					



PART NUMBER

TITLE

WME3BL

B

A

VERTICAL WALL MOUNT ENCLOSURE 3RU

THIS COPY IS PROVIDED ON A RESTRICTED BASIS AND IS NOT TO BE USED IN ANY WAY DETRIMENTAL TO THE INTERESTS OF PANDUIT CORP.

