

In-Cabinet Vertical Cable Management System

Part Numbers: CWMPV2440, CWMPV3440, CWMPV3318, CWMPV2340, CWMPV3340

© Panduit Corp. 2023

INSTALLATION INSTRUCTIONS

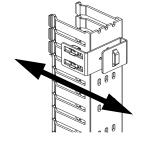
V00028AG_01



SIDE MOUNT BRACKETS

PART		APPROX	CABLE DIA.		
NUMBER	SIZE	HEIGHT	0.187	0.25	3mm
CWMPV2440	2"W x 4"D x 40RU	71.8"	79	44	200
CWMPV3440	3"W x 4"D x 40RU	71.8"	125	70	315





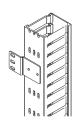
Side bracket shown mounted flush. Slide cage nut along slot for additional adjustment.

Removable brackets can be relocated along the duct for more flexibility.



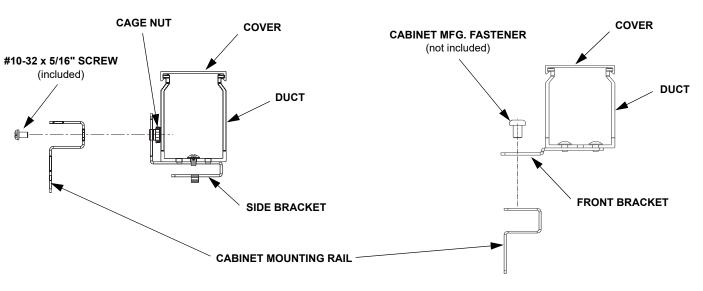
FRONT MOUNT BRACKETS

PART		APPROX	CABLE DIA.		
NUMBER	SIZE	HEIGHT	0.187	0.25	3mm
CWMPV2340	2"W x 3"D x 40RU	70"	74	41	185
CWMPV3340	3"W x 3"D x 40RU	70"	110	61	277



SIDE BRACKET ASSEMBLY

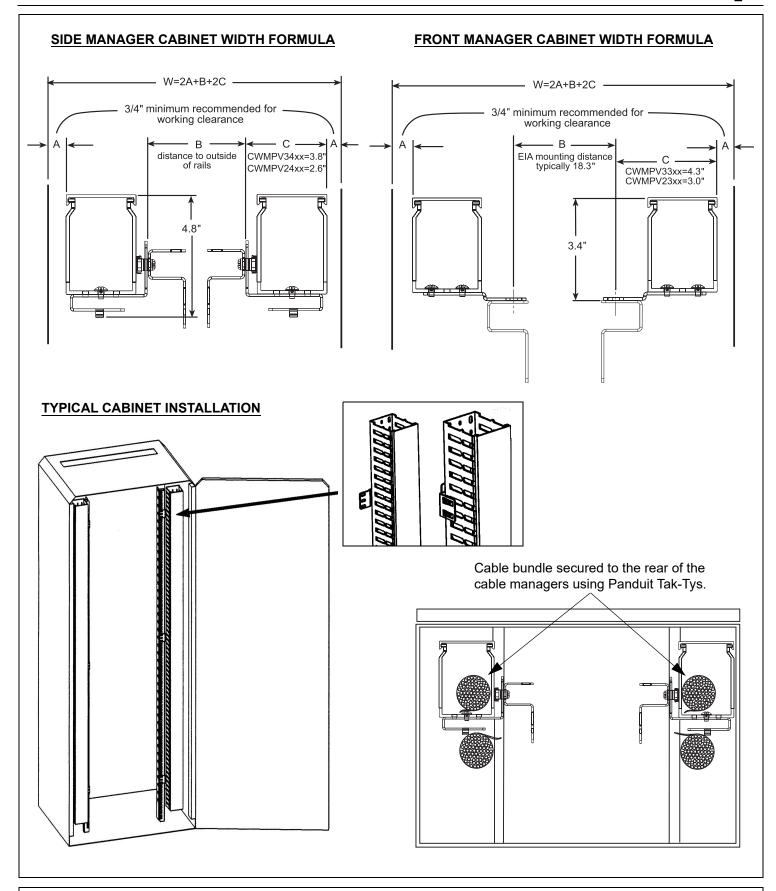
FRONT BRACKET ASSEMBLY



Align side mount bracket assembly to the cabinet mounting rail and fasten in place with included #10-32 x 5/16" screw.

Align front mount bracket assembly to the cabinet mounting rail and fasten in place with cabinet manufacturer's fastener.

For Technical Support: www.panduit.com



For Instructions in Local Languages and Technical Support:

www.panduit.com



E-mail: techsupport@panduit.com Phone: 866-405-6654