

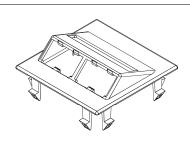
Mini-Com 4-Port Sloped Faceplate for Thorsman* Trunking

Part Number: CFTSL4**

© Panduit Corp. 2014

INSTALLATION INSTRUCTIONS

PN239A

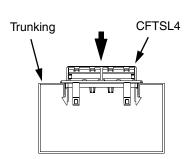


CFTSL4**

Thorsman faceplate to be used with plastic or metal trunking.

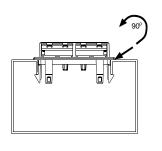
INSTALLATION

Press straight down on faceplate and snap into trunking.



REMOVAL

Insert flat side of screwdriver between faceplate and trunking. Rotate screwdriver 90° to remove the faceplate.



- *Thorsman is a division of Schneider Electric.
- ** Denotes color.

For Instructions in Local Languages and Technical Support: www.panduit.com/resources/install_maintain.asp



E-mail: techsupport@panduit.com Phone: 866-405-6654