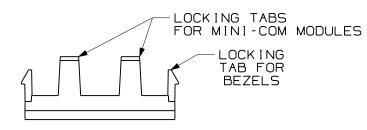
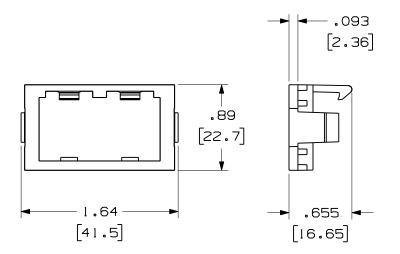
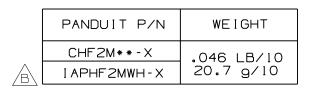
+

THIS COPY IS PROVIDED ON A RESTRICTED BASIS AND IS NOT TO BE USED IN ANY WAY DETRIMENTAL TO THE INTERESTS OF PANDUIT CORP.



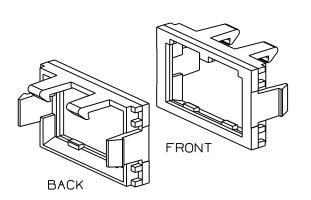




## NOTES:

MODEL FILENAME

- 1. SEE CURRENT CATALOG FOR ADDITIONAL PART NUMBER SUFFIXES TO INDICATE COLOR AND OR PACKAGE QUANTITY.
- 2. IS TO BE USED WITH THE MINI-COM BEZELS AND MINI-COM MODULES.
- 3. DIMENSIONS IN PARENTHESES ARE IN METRIC.



SIZE

										DRAWING FILENAME	D35544CC_DC27	7/00C	Α
											1/3 SIZE FLAT	MODULE	
										<u> </u>	I <b>NSERT</b> customer dra	AW I NG	
												I.I. NUMBER	
										_	EY PARK, IL 60487	PRODUCT SPEC/ PKG SPEC	
											ALL DIMENSIONS ARE GIVEN IN INCHES, UNLESS OTHERWISE SPECIFIED, DIMENSIONAL TOLERANCES ARE:	ASSY METHOD/ TEST METHOD	
2	6-6-11	BJN	JCO	B. ADDED SUPPLEMEMNTAL P/N  APHF2MWH-X	35544-27	7	JCO			THIRD ANGLE PROJECTION	(.X) ± (.XXX) ±.010(.3) (.XX) ±.03(.8)ANGLES ±	NONE	
1	9-11-97	RCA	CEF	A. REV'D DWG TITLE WAS 1/3-TWO POSITION FLAT INSERT.	35544-27	CEF	CEF			DRAWN BY RCA	REVIEW DRAWING NUMBERS	SEE TABLE	
R	1-17-97	RCA	CEF	RELEASED TO PRODUCTION	35544-27	CEF			·	1 - 17 - 97	MAT'L	DRAWING NO.	
REV	DATE	BY	СНК	DESCRIPTION	ECN -	R	CUST	SUP	отн	CEF	ABS	35544-27	

REV DATE BY CHK DESCRIPTION