

FIBERRUNNER SPILL-OVER JUNCTION FOR USE WITH PANDUIT FIBERRUNNER 4x4, 6x4, 12x4 AND 24x4 CABLE ROUTING SYSTEMS

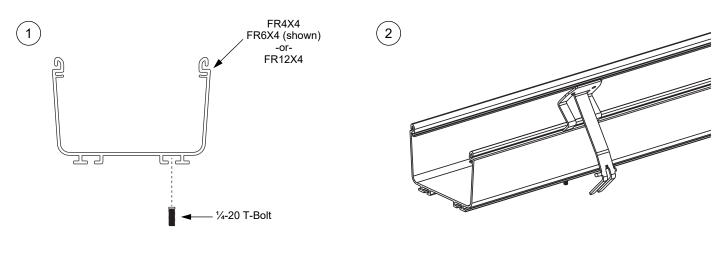
Part Number(s): FRSPJ2X2, FRSPJC24, FRSPJC26, FRSPJC212, FRSPJ4X4, FRSPJC44, FRSPJC46, FRSPJC412, FRSPJ2X2L, FRSPJC24L, FRSPJC26L, FRSPJC212L, FRSPJ4X4L, FRSPJC44L, FRSPJC46L, FRSPJC412L

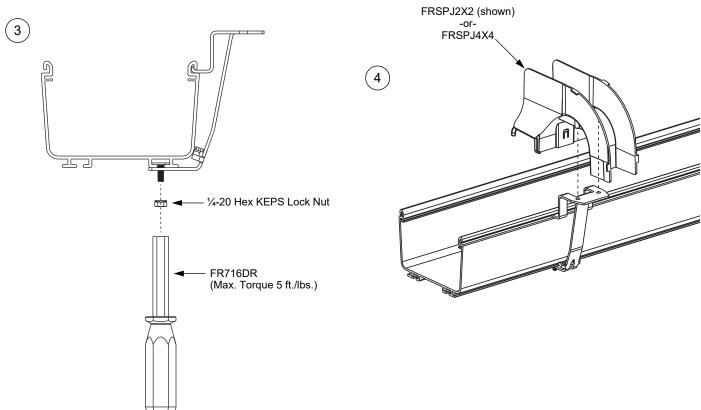
© Panduit Corp. 2020 INSTALLATION INSTRUCTIONS

RW251

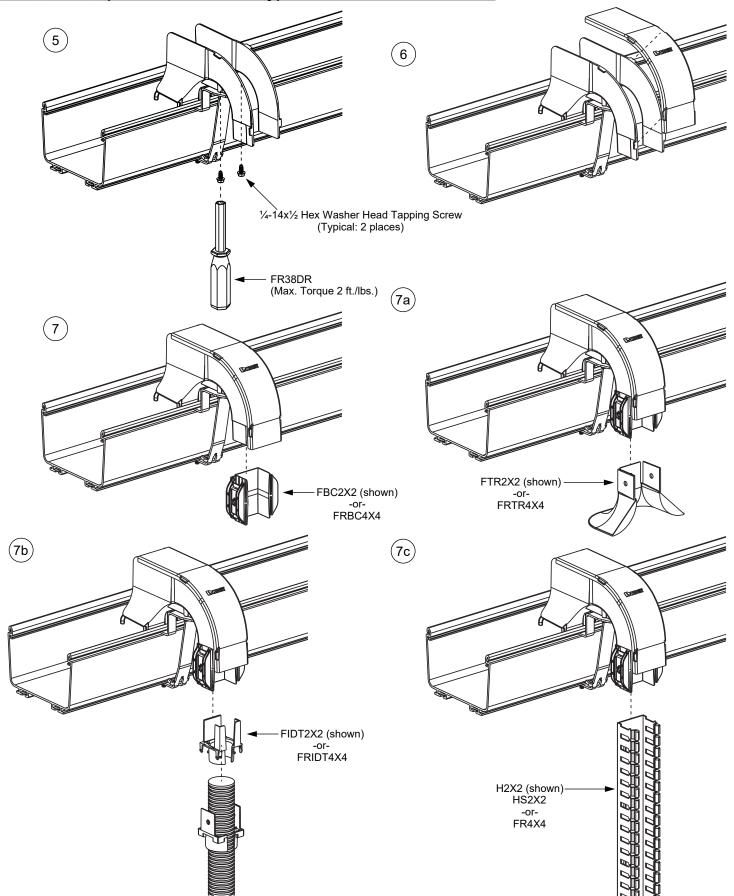
FIBERRUNNER Spill-Over Junction - Typical Installation

(FIBERRUNNER 4x4, 6x4 and 12x4 only)





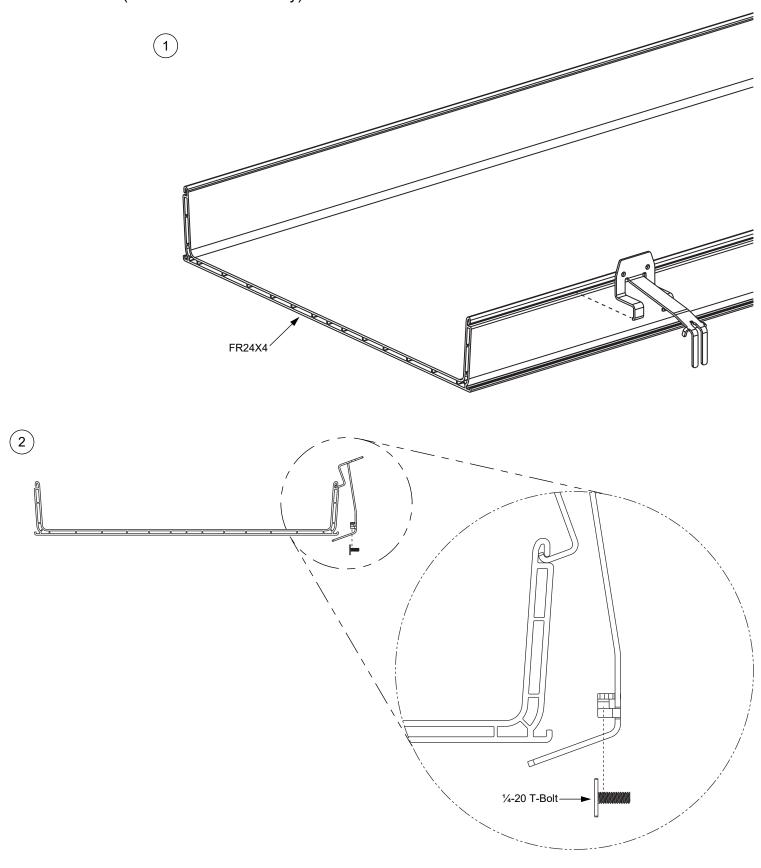
FIBERRUNNER Spill-Over Junction - Typical Installation continued...



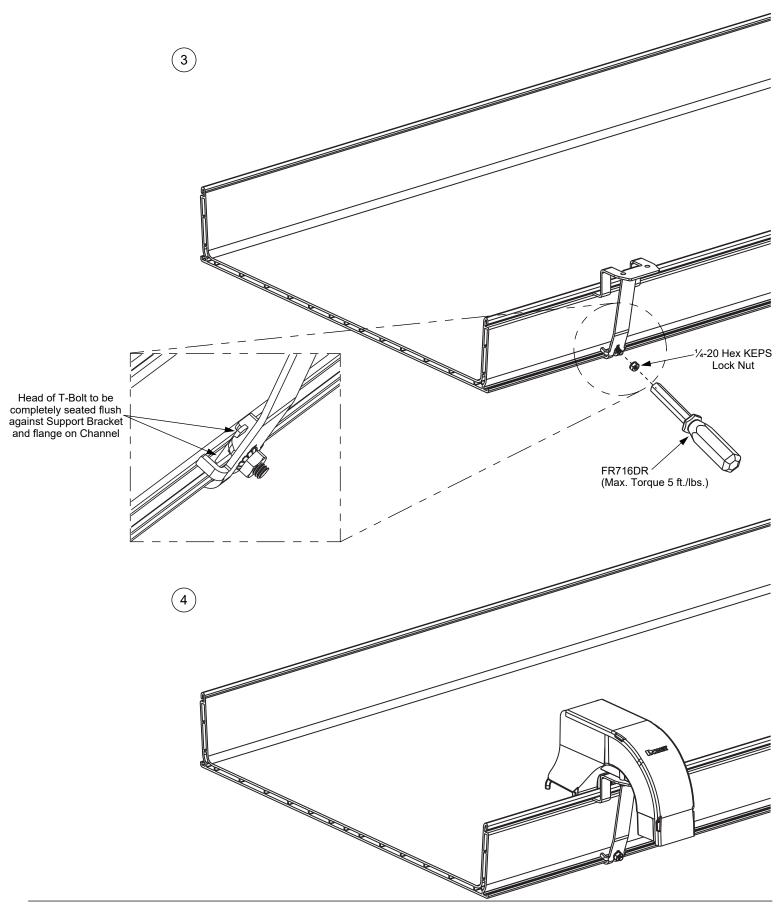
For Technical Support: www.panduit.com/resources/install_maintain.asp

FIBERRUNNER Spill-Over Junction - Typical Installation

(FIBERRUNNER 24x4 only)



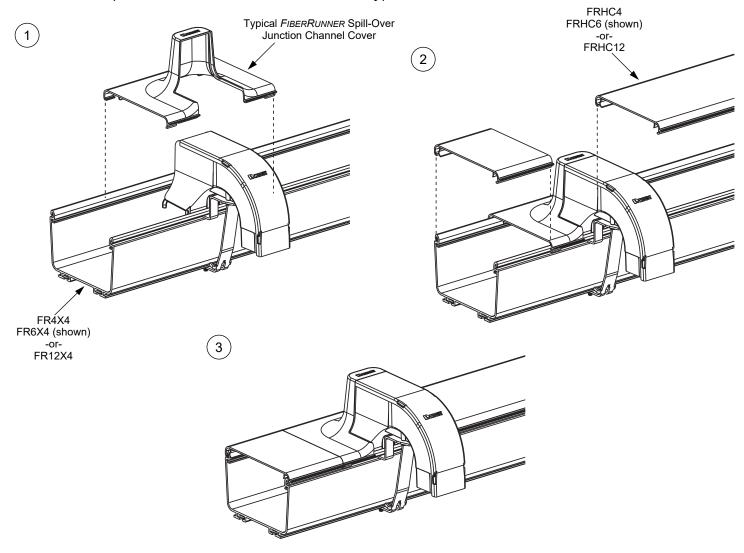
FIBERRUNNER Spill-Over Junction - Typical Installation continued...



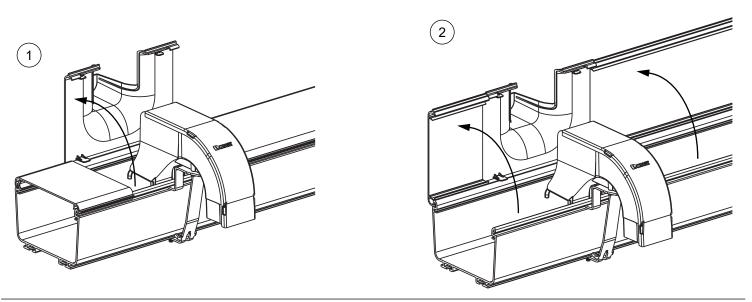
For Technical Support: www.panduit.com/resources/install_maintain.asp

FIBERRUNNER Spill-Over Junction Channel Cover - Typical Installation

(FIBERRUNNER 4x4, 6x4 and 12x4 only)

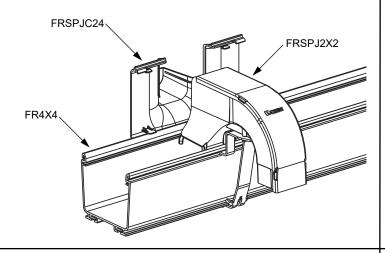


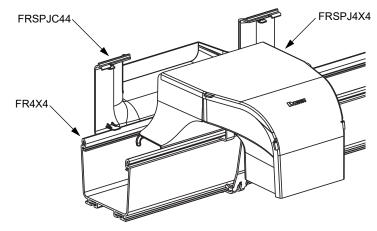
<u>FIBERRUNNER Spill-Over Junction Channel Cover - Typical Hinging Operation</u>

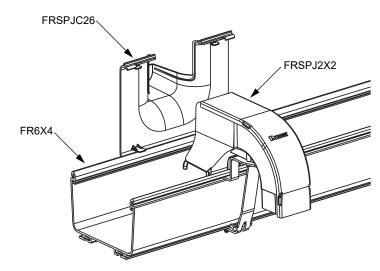


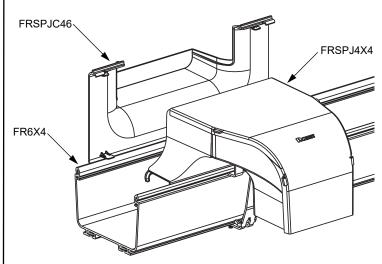
For Technical Support: www.panduit.com/resources/install_maintain.asp

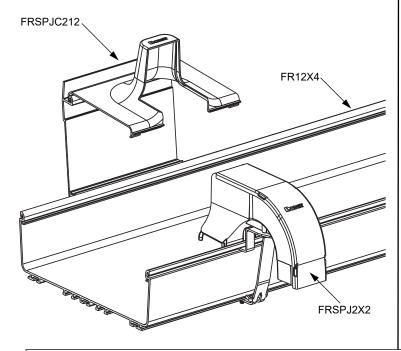
INSTALLATION INSTRUCTIONS

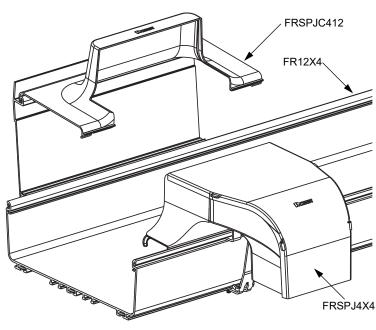












For Instructions in Local Languages and Technical Support:

 $www.panduit.com/resources/install_maintain.asp$

PANDUIT www.panduit.com

E-mail: techsupport@panduit.com Phone: 866-405-6654

Page 6 of 6 Rev. 04