
More Meaningful Connections



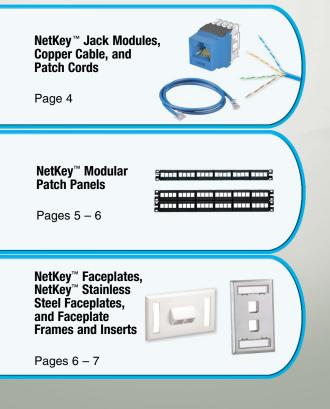
NetKey[™] Cabling System – Asia Pacific



PANDUIT[™]

NetKey[™] Cabling System

The NetKey[™] Copper and Fiber Cabling System provides a complete, standards compliant cabling infrastructure solution for voice, data and video applications. NetKey[™] Modules feature the universal "keystone" design and are compatible with a wide assortment of modular patch panels, faceplates, and surface mount boxes. When teamed with complementary Panduit products, the NetKey[™] Solutions cover all your needs from the telecommunication room to the work area with the proven innovation and quality you depend on from Panduit.





Panduit"





NetKey[™] Category 6A, 6, and 5e Jack Modules

- Meet industry performance standards for Category 6A, 6, and 5e
- Punchdown Jack Modules are 100% performance tested and individually serialized for future traceability
- Keystone punchdown jacks meet ANSI/TIA-568.2-D and ISO 11801 component requirements





NK6X88MBU



NUL6C04BU-FE

NUC5C04BU-CE

Part Number	Performance Level	Termination Style	Color
NK6X88MBU	Cotogon 6A	Punchdown	Blue
NK6X88MBU-Q	Category 6A		
NK688MBU	Category 6		
NK688MBU-Q			
NKP5E88MBU			
NKP5E88MBU-Q	Category 5e		
NK5E88MBUY		Leadframe	

and changes

Termination tools can be found on page 10. Replace 'BU' with: AW (Arctic White), BL (Black), El (Electric Ivory), GR (Green), IG (Int'l Grey), IW (International White), OR (Orange), RD (Red), VL (Violet), WH (White), YL (Yellow). Available color options may vary.

NetKey[™] Category 6A, 6, and 5e Unshielded Copper Cable

- Small diameter allows for improved pathway capacity, tighter bend radius and increased flexibility and ease during installation
- Third party tested by an independent laboratory and complies with the electrical channel requirements of ANSI/TIA-568.2-D and ISO 11801
- Complies with IEEE 802.3af, IEEE 802.3at and IEEE 802.3bt for PoE applications

· Snap in and out of keystone openings for easy moves, adds,

• Universal label includes T568A and T568B wiring schemes

Part Number	Gauge (AWG)	Flammability Rating	Color	
Category 6A U/UTP 4	Pair Copper Cable			
NUC6X04BU-FEG	23	СМ	Plue	
NUL6X04BU-VEG	23	LSZH (IEC 60332-1 and IEC 60332-3-22)	Blue	
Category 6 U/UTP 4	Pair Copper Cable			
NUC6C04BU-FE		СМ	Blue	
NUL6C04BU-FE	24	LSZH (IEC 60332-1 and IEC 60332-3-22)		
NUV6C04BU-VE		PVC		
Category 6 U/UTP 4	Pair Copper Cable -	Reduced Diameter		
NUC6CR04BU-CE	24	СМ	Blue	
NUL6CR04BU-CE	24	LSZH (IEC 60332-1)	Dide	
Category 5e U/UTP C	Copper Cable			
NUC5C04BU-CE	24	СМ	Dhua	
NUL5C04BU-CE	24	LSZH (IEC 60332-1)	Blue	

Available options may vary; please see panduit.com for details.

NetKey[™] Category 6A, 6, and 5e U/UTP Copper Patch Cords

- Meet industry performance standards for Category 6A, 6, and 5e
- 100% performance tested



Part Number	Performance Level	Length (m)	Color
NKU6APC3MBU	Category 6A		
NKU6PC3MBU	Category 6	1-5, 7, 10	Blue
NKU5EPC3MBU	Category 5e		

Available in a variety of colors and lengths for design flexibility

Replace '3' in the part number with the desired cord length (in meters). Replace 'BU' with: RD (Red) or leave blank for International White. Available length and color options may vary.

4



NetKey[™] Modular, Flush Mount, and Punchdown Patch Panels

• Modular patch panels accept NetKey Modules, which snap in and out for easy moves, adds, and changes

- Select modular patch panels have a front access design that includes faceplates with easy snap release feature
- Angled style facilitates proper bend radius control and minimizes the need for horizontal cable managers

Pacer	Part Number	Ports	No. of Rack Units	Identification
H	Modular Patch Panels	5		
	NKFP12W	12	_	
	NKFP24Y	24	1	Adhesive
	NKFP48Y	48	2	
NKFP12W	NKFPL24	24	1	
°	NKFPL48	48	2	Label Pocket
	NKFPA24	24	1	
NKFP24Y	NKFPA48	48	2	Adhesive
	NKFPAL24	24	1	Label Pocket
NKFP48Y				
	Part Number	Ports	No. of Rack Units	Color
	Flush Mount Patch Pa	anels		
	NKPP24FMY	24	1	
	NKPP48FMY	48	2	
	NKPPA24FMY	24	1	
	NKPPA48FMY	48	2	Black
	NKPP48HDY	48	1	
NKPPA48FMY	NKPPA48HDY	48	1	
	NKPP24FMWH	24	1	
	NKPP48FMWH	48	2	
	NKPPA24FMWH	24	1	14/1-14 -
	NKPPA48FMWH	48	2	White
	NKPP48HDWH	48	1	
	NKPPA48HDWH	48	1	
	Category 6A Punchdo	own Patch Panels		
	NK6XPPG24Y	24	1	
NK6XPPG24Y	NK6XPPG48Y	48	2	
	NKA6XPPG24Y	24	1	Black
NKA6XPPG24Y	NKA6XPPG48Y	48	2	
	Category 6 Punchdov	vn Patch Panels		
Allow of the second sec	NK6PPG24Y	24	1	
	NK6PPG48Y	48	2	
a a	NK6PPG12WY	12	-	Black
	NKA6PPG24Y	24	1	
	NKA6PPG48Y	48	2	
	Category 5e Punchdo	wn Patch Panels		
NK6PPG12WY	NK5EPPG24Y	24	1	
	NK5EPPG48Y	48	2	
	NK5EPPG12WY	12	_	Black
	NKA5EPPG24Y	24	1	
	NKA5EPPG48Y	48	2	
	Termination tools can b	a found on nors 10		

Termination tools can be found on page 10.

NetKey[™] Modular, Flush Mount, and Punchdown Patch Panels (continued)



Part Number	Туре	Style	Color		
Patch Panel Accessories					
SRB19BLY		Extended			
SRB19D5BL	Strain Relief Bar	Deen			
SRB19D7BL		Deep			
SRBBRKT	Mounting Bracket	Quick Release	Black		
CPAF1BLY	Filler Panel	Angled			
CPAF2BLY	Filler Faller				
CPATCBL	Transitional Cover				
WB89D	Bracket	89D	White		

NetKey[™] Faceplates

- Accept all NetKey Modules
- Replacement label/label covers available for select products
- Non-label faceplates include screws with matching color head screws

•	2	2	*
	2		
NK1FNIW	NK2FNIW	NK3FNIW	NK4FNIW
	5]		
		33	
NK1FIWY	NK2FIWY	NK4FIWY	NK6FIWY
NK8FIW	NK12FIWY	NK2HSFIWY	NK4HSFIWY
	· 🔁 ·		
NK4VSFIWY	NKUKS2AW	NKUKS2SAW	NKUKS4SAW-2G

Part NumberPortsStyleIdentificationNK1F**Y1NK2F**Y2NK6F**Y4NK6F**Y6NK8F**Y6NK12F**Y12NK4F**Y12NK4PS**4Vertical, SlopedNK4HSF**Y2NK4HSF**Y12NK4HSF**Y4NK2HSF**Y2NK4HSF**Y1NK4HSF**Y1NK4HSF**Y1NK4HSF**Y1NK1FN**1NK2FN**3
NK2F**Y 2 NK4F**Y 4 NK6F**Y 6 NK8F**Y 8 NK12F**Y 12 NK4VSF** 12 NK4VSF** 4 Vertical, Sloped NK4HSF**Y 12 NK4HSF**Y 12 NK2HSF**Y 13 NK4HSF**Y 14 NK1 15 NK2FN** 1 1 NK2FN** 1 1 Flat Adhesive
NK4F**Y 4 NK6F**Y 6 NK8F**Y 6 NK12F**Y 12 NK4F**Y 12 NK4F**Y 12 NK4F**Y 12 NK4F**Y 12 NK4F**Y 4 Vertical, Sloped NK2HSF**Y 2 Horizontal, Sloped NK1FN** 1 NK2FN** 2 Flat Adhesive
NK6F**Y6NK8F**Y8NK12F**Y12NK4VSF**4Vertical, SlopedNK4HSF**Y2Horizontal, SlopedNK1FN**1NK2FN**2Sloped
NK6F**Y 6 Image: Constraint of the state of the stat
NK12F**Y 12 NK4VSF** 4 Vertical, Sloped NK2HSF**Y 2 Horizontal, Sloped NK4HSF**Y 4 Sloped NK1FN** 1 Flat
NK4VSF** 4 Vertical, Sloped NK2HSF**Y 2 Horizontal, Sloped NK4HSF**Y 4 Sloped NK1FN** 1 Flat
NK2HSF**Y 2 Horizontal, Sloped NK4HSF**Y 4 Sloped NK1FN** 1 Flat
NK4HSF**Y 4 Sloped NK1FN** 1
NK1FN** 1 NK2FN** 2
NK2FN** 2 Flat Adhesive
Flat Adhesive
NNJFN 3
NK4FN** 4
NKFPL86F1SAW^ 1
NKFPL86F2SAW^ 2
NKFPL86F4SAW^ 4 Flat, Shuttered
NKFPLUKF1SAW^^ 1
NKFPLUKF2SAW^A 2 Label Pocket
NKFPLUKF4SAW^^ 4
NKUKS2AW 2 Sloped
NKUKS4AW-2G 4
NKUKS2SAW 2 Sloped,
NKUKS4SAW-2G 4 Shuttered

Replace '**' with appropriate two-character color designation: BL (Black), El (Electric Ivory), IG (International Gray), IW (International White), WH (White). Available options may vary. ^ - Supplied with M4.0-0.7x25mm panhead mounting screws. ^^ - Supplied with M3.5-0.5x30mm panhead mounting screws.



NetKey[™] Stainless Steel Faceplates

• Impact-resistant 304 stainless steel for light industrial environments

NKF2S	NKF4S

IS	NKF6S

Part Number	Ports	Style	Identification
NKF2S	2		
NKF4S	4	Flat	Label Pocket
NKF6S	6		

NetKey[™] Phone Faceplates



Part Number	Ports	Style	Performance Level
KWPY		Accepts 1 NetKey Module	_
KWP6PY	1	Durach dawa	Category 6
KWP5EY		Punchdown	Category 5e

Termination tools can be found on page 10. Compatible with wall mountable phones with short patch cord connections to the jack module.

NetKey[™] Faceplate Inserts and Frames

CHB2MIW-X



NKHF2MIW-X

Part Number	Ports	Style	Size
Inserts and Blank Mod			
NKHF2M**-X		Flat	1/3
NKHS2**-X	2	Sloped	1/0
NKHS2S**-X		Sloped, Shuttered	1/2

Replace '**' with appropriate two-character color designation: AW (Arctic White), BL (Black), El (Electric Ivory), IG (Int'l Grey), IW (Int'l White), WH (White). Available options may vary.

Part Number	Ports	Style	Size	
NKFA1SAW-X		Flat, Shuttered		
NK6CSAW-X	1			
NK6CSSAW-X		Sloped, Shuttered	Label Pocket	
NKFS2AW		Sloped		
NKFS2SAW	2	Sloped, Shuttered		
Frames				
CBE**Y	Single Gang	Executive		
CBE**-2GY	Double Gang			

Replace '**' with appropriate two-character color designation: AW (Arctic White), BL (Black), El (Electric Ivory), IG (International Gray), IW (International White), WH (White). Available options may vary.

PANDUIT[™]

NetKey[™] Audio/Visual Modules and Inserts





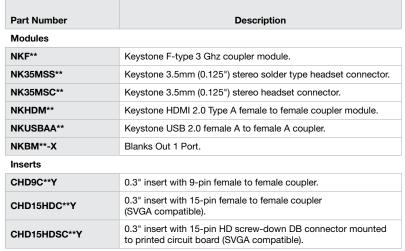
NK35MSCIW

NKFIW

NK35MSSIW



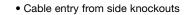




For use with CBE**Y and CBE**-2GY frames.

NetKey[™] Surface Mount Boxes

• Mount easily with supplied mounting screws, adhesive tape, or optional magnet



NUMBER NK2BXIW-A NK4BXIW-AY NUMBER OF

NK6BXIW-AY

Part Number	Ports	Style	Identification
NK2BX**-A	2	Elengated	Adhesive
NK4BX**-AY	4	Elongated	Label Pocket
NK6BX**-AY	6	Elongated with Fiber Spool	Adhesive

Replace '**' with appropriate two-character color designation: AW (Arctic White), BL (Black), El (Electric Ivory), IG (International Gray), IW (International White), WH (White). Available options may vary.

NetKey[™] Furniture Faceplates

• Compatible with standard furniture opening



Part Number	Style	Color	Identification
NK4MF**	Flat		Adhesive
NK4MFLBL		Black	Label Pocket
NK4MFABL	Sloped		Adhesive

Replace '**' with appropriate two-character color designation: AW (Arctic White), BL (Black), El (Electric Ivory), IG (International Gray), IW (International White), WH (White). Available options may vary.

1			1
a) (
	200	1	



CHD15HDCIWY





Keystone Shielded Jacks



KJS6X88TC

KJS6X88TCBL



Part Number	Performance Level	Termination Style	Color
KJS6X88TC		TG	Metal
KJS6X88TCBU	Category 6A		Blue
KJS6X88TCBL			Black

For use with Keystone Shielded Patch Panels and KFPL Keystone Outlets. May not work with some NetKey™ Outlets and Patch Panels.

Keystone Shielded Patch Panels

		Part Number	Ports	RU	Identification
KPS24BL	KP24WSBL	KPS24BL			
	A CONTRACTOR OF CONTACTOR OF CONTRACTOR OF CONTRACTOR OF CONTRACTOR OF C	KP24WSBL	24	1	Label Pocket
KPA24WSBL	KP24APWSBL	KPA24WSBL	LT		
and the second		KP24APWSBL			
		KPA48WSBL	48	2	_
KPA48WSBL		For use with Keystone Shi	elded Jacks only.		

Keystone Shielded Outlets





KFPL80S2SWH

KFPL86S2SWH	ł

Part Number	Ports	Style	Identification	
KFPL80S2SWH	2	Sloped	Label Pocket	
KFPL86S2SWH	2	Sloped	Label POCKet	

For use with Keystone Shielded Jacks only.

TX6A[™] 10 Gig Shielded Copper Patch Cords



Part Number	Gauge (AWG)	Cable Diameter In. (mm)	Jacket Type
STP6X^M**	26	0.24 (6.1)	CM/LSZH

See panduit.com for available length (^) and color (**) options.

Panduit[™]

NetKey[™] Category 6A and Category 6 Shielded Copper Cable

- Small diameter allows for improved pathway capacity, tighter bend radius and increased flexibility and ease during installation
- Third party tested by an independent laboratory and complies with the electrical channel requirements of ANSI/TIA-568.2-D and ISO 11801
 - PFL6X04BU-CEG

• Complies with IEEE 802.3af, IEEE 802.3at and IEEE 802.3bt for PoE applications

Part Number	Gauge (AWG)	Flammability Rating	Color
Category 6A F/UTP 4 Pai	ir Copper Cabl	e	
PFC6X04BU-CEG	23	СМ	Blue
PFL6X04BU-CEG	23	LSZH (IEC 60332-1 and IEC 60332-3-22)	
Category 6 F/UTP 4 Pair	Copper Cable		
PFC6004BU-G		СМ	

PFC6004BU-G	23	СМ	Blue
PFL6004BU-G	23	LSZH (IEC 60332-1)	Diue

Available options may vary. See panduit.com for details.

Termination Tools



NKSPB

Part Number	Description		
Pan-Punch [™] Termination Tool			
PDT110	Single pair punchdown tool and blade.		
PDTH110	Replacement blade for single pair punchdown tool (PDT110).		
NKSPB	Base used to assist in terminating punchdown modules.		
NetKey [™] Jack Module Termination Tools			
CJT	Leadframe module termination tool.		
Copper Termination Tools and Accessories			
CJAST	Copper cable jacket strip tool.		
CWST	Copper cable snipping tool.		
CBOT24K	Tak-Ty® Cable Organizing Kit.		

Fiber Optic Cable





FLKL924Y



OptiCam® Connectors and Termination Kits

	Part Number	Performance	Connector Type	Color			
	Connectors						
	FLCSSCBUY	OS2	LC	Blue			
FLCSSCBUY FLCSMCXAQY	FSC2SCBU	052	SC	Blue			
	FLCSMCXAQY	OM3/OM4/OM5	LC	Agua			
PANDUIT	FSC2MCXAQ	01013/01014/01015	SC	Aqua			
	OptiCam [®] 2 Termination	Tool Kits					
	Part Number		Description				
	FOCTT2-KIT	Includes the OptiCam 2 Tool and basic elements to terminate any OptiCam singlemode or multimode connectors. Additional cleaning and cleaving implements are sold separately.					
FOCTT2-KIT	OptiCam [®] 2 Accessories						
	Part Number		Description				
	FSPCVR	Precision fiber optic cleave too	I with rotary blade.				
	FOSTFH	Fiber Optic Strip Tool (Five Hold	e).				
FSPCVR FOSTFH							

NetKey[™] Fiber Optic Adapters



Part Number	Adapter Type	Alignment Sleeve	
NKDLCMZ**	Duplex LC	Zivernie Covernie	
NKSCMZ**	Simplex SC	Zirconia Ceramic	

NetKey[™] Fiber Optic Enclosures

- Slide-out drawer slides forward a full 300mm for service access to all fiber terminations, connections, and/or splices
- Mounting hardware and fiber routing accessory kit included
- Supports fusion splicing with appropriate slack storage and cable management provisions
- Simple two-piece, all-metal body construction for easy and economical installation with no loose components to misplace; improved protection over plastic fiber drawers

A Constant

NKFD1W12EIDLC

Part Number	Adapter Type	Fiber Type	Number of Adapters
NKFD1W12BUDLCZ			12
NKFD1W24BUDLCZ	LC Duplex	Cinglemede	24
NKFD1W6BUDSCZ		Singlemode	6
NKFD1W12BUDSCZ	SC Simplex		12



NetKey[™] Fiber Optic Patch Cords and Pigtails

- Compliant with ANSI/TIA 568-D.3-1 and ISO/IEC 11801
- 100% performance testing assures that patch cords and pigtails are standards compliant
- Q.C. identification label quality control reference provides lifetime traceability of test data



LC to LC Patch Cord



SC to LC Patch Cord



12-Color LC to 900um Pigtail Set

Part Number	Performance	Jacket			
9µm Singlemode Patch	n Cords		,		
NKFP92ERLLSM***		Duplex LC to Duplex LC			
NKFP92ERLSSM***	089	Duplex LC to Duplex SC	OFNR (Riser)		
NKFP923RSSSM***	OM3 OM4 OM4 OS2 OS2 OM3 OM3 OM4 OM4 OM4 OM4 OM4 OM4 OM4 OM4 OM4 OS2 OS2 OM4	Duplex SC to Duplex SC			
NKFP923R22SM***		ST to ST			
50µm Multimode Patch	n Cords				
NKFPX2ERLLSM***		Duplex LC to Duplex LC			
NKFPX2ERLSSM***	01/2	Duplex LC to Duplex SC			
NKFPX23RSSSM***	OIVI3	Duplex SC to Duplex SC	OFNR (Riser)		
NKFPX23R22SM***		ST to ST			
NKFPZ22RLLSM***	OM4	Duplex LC to Duplex LC			
9µm Singlemode Pigta	il Cords				
NKFP91BN1NNM***		LC to 900µm Pigtail			
NKFP91BN3NNM***	OS2	SC to 900µm Pigtail	_		
NKFP91BN2NNM***		ST to 900µm Pigtail			
50µm Multimode Pigta	il Cords				
NKFPX1BN1NNM***		LC to 900µm Pigtail			
NKFPX1BN3NNM***	OM3	SC to 900µm Pigtail			
NKFPX1BN2NNM***		ST to 900µm Pigtail	_		
NKFPZ1BN1NNM***	OM4	LC to 900µm Pigtail			
9µm Singlemode Pigta	il Kits				
NKFP91BN1NKM***	OS2	12-Color LC to 900µm Pigtail Set	_		
50µm Multimode Pigta	il Kits				
NKFPX1BN1NKM***	OM3	12-Color LC to 900µm Pigtail Set	_		
See panduit.com for ava	ilable length (***) optio	ns.			
Part Number		Description			

Part Number	Description
Fiber Optic Fusion Splice	e Accessories
FOSMF	Fiber Optic Splice Module 24 Fusion For Rack Mount Enclosure.
FSC24	Splice Chip 24 Position.



Racks

Part Number	Height In. (mm)	Width In. (mm)	Depth In. (mm)	No. of Rack Units	Equipment Rails	Load Capacity Lbs.	Color
R2P	84.0 (2134)	20.3 (516)	3.0 (76)	45	#12-24	1000	Black
R4P	84.0 (2134)	23.3 (591)	30.0 (762)	40	Threaded	2500	ыаск

R2P

Cable Managers

• Cable management roducts and accessories maintain bend radius control and cable performance while bundling and securing cable to prevent snags and stress from over-bending



WMPV45E

WMPFSE




CMPH2



Part Number	Description	Height In. (mm)	Width In. (mm)	Depth In. (mm)	No. of Rack Units	Color
WMPFSE	NetRunner™ Horizontal Cable Manager, Front Only.	1.70 (44.1)	19.0 (483)	3.7 (93.7)	1	
WMPV45E	NetRunner™ Front and Rear Vertical Cable Manager with Dual Hinged Cover, Wire Retainers, and Side Mount Brackets.	In. (mm)In. (mm)In. (mm)In. (mm)In. (mm)In. (mm)In. (mm)Rack Unitsnmer TM Horizontal Cable yer, Front Only.1.70 (44.1)19.0 (483)3.7 (93.7)1nmer TM Front and Rear Vertical Manager with Dual Hinged Wire Retainers, and Side Mount ets.83.0 (2108)4.90 (125)12.0 (306)45.ink TM Front and Rear Horizontal Manager with dual hinged cover.1.70 (44.1)8.90 (226)12.0 (306)1.ink TM Front and Rear Horizontal d Cover.1.70 (44.1)3.50 (88.9)3.7 (94.2)1.ink TM Front and Rear Horizontal Sided Cable Manager with Dual d Cover.1.72 (4.37)19.0 (483)3.7 (94.2)1.ink TM Front and Rear ntal Cable Manager with al Snap-On Cover.1.72 (4.37)19.0 (483)3.7 (94.2)1.vccess TM Front and Rear ntal Cable Manager with al Snap-On Cover.1.70 (44.0)11.vccess TM Front Only Horizontal -Sided Cable Manager with al Snap-On Cover.1.70 (44.0)11.vccess TM Front Only Horizontal -Sided Cable Manager with al Snap-On Cover.1.70 (44.0)11.vccess TM Front Only Horizontal 				
WMPSE	PatchLink™ Front and Rear Horizontal Cable Manager with dual hinged cover.				1	
WMP1E	PatchLink™ Front and Rear Horizontal Dual-Sided Cable Manager with Dual Hinged Cover.	In. (mm) In. (mm) 1.70 (44.1) 19.0 (483) 1.70 (44.1) 19.0 (483) 1 83.0 (2108) 4.90 (125) 1 1.70 (44.1) 125) tal (1) 3.50 (88.9) 4.90 (125) tal (1) 3.50 (88.9) 4.90 (125) tal (1) 3.50 (88.9) 4.90 (125) tal (1) 1.72 (4.37) 19.0 (483) 1 1.70 (44.0) 483) 1 1.70 (44.0) 19.0 (483) 1 1.70 (44.0) 19.0 (483) 1 1.70 (44.0) 19.0 (483) 1 1.70 (44.0) 19.0 (483) 1 1.70 (42.0) 19.0 (483)				
WMPF1E	PatchLink [™] Front and Rear Horizontal Single-Sided Cable Manager with Dual Hinged Cover.		$\left(\begin{array}{c} \mathbf{ln.}\\ (\mathbf{mm}) \\ (\mathbf{mm}) \\$		2	
CMPH1	OpenAccess™ Front and Rear Horizontal Cable Manager with Optional Snap-On Cover.				1	Black
CMPH2	OpenAccess™ Front and Rear Horizontal Cable Manager with Optional Snap-On Cover.				2	
CMPHF1	OpenAccess™ Front Only Horizontal Single-Sided Cable Manager with Optional Snap-On Cover.				1	
NMF4	NetManager™ High Capacity Horizontal, Single-Sided Cable Manager.				4	
PR2VSD06	PatchRunner™ 2 Vertical Cable Manager, Dual-Sided, Single Door, Front and Rear Fingers.				45	
PR2VEP	Patchrunner [™] 2 End Panel for use with 84" H (2134mm) Managers.			1.6 (41.0)		

Rack Mount Shelves



Part Number	No. of Rack Units	Load Rating Lbs.	Material	Color
SRM19FM1	1	30		
SRM19FM2	2	50	Steel	Black

PANDUIT[™]

Grounding





GPQC10-1/0



Accessories

14



Part Number	Description
RGS134-1Y	Rack Grounding Strip provided with 5cc of Antioxidant, One Grounding Sticker, and Three M6 x 12mm and #12-24 x 1/2" Thread-Forming Screws. Dimensions: 78.65" (2mm) L x 0.67" (17mm) W x 0.05" (1.27mm) D.
GPQC10-1/0	Access Floor Grounding Clamp for 7/8" Square, 1" Round, and 1-1/8" Round Pedestals.
RGCBNJ660P22	Jumper Kits, Common Bonding Network (CBN), #6 AWG (16mm ²) Jumper, 60 (1.52m) L.
RGCBNJ660PY	Jumper Kits, Common Bonding Network (CBN), #6 AWG (16mm ²) Jumper, 60 (1.52m) L.
RGS134-1Y	Grounding Strip Kits, One, 78.65" (2m) x .67" (17mm) x .05" (1.27mm) Strip.
RGS134B-1	Grounding Strip Kits, One, 78.65" (2m) x .67" (17mm) x .05" (1.27mm) Strip.
RGESDWS	ESD Wrist Strap, 6' (1.8m) Cord, Blue.
RGESD2-1	ESD Port Kits, 2 Hole, 5/8 (15.9mm) Hole Spacing, Thread-Forming Screws.
RGESD2B-1	ESD Port Kits, 2 Hole, 5/8 (15.9mm) Hole Spacing, Cage Nuts.
RGRB19CN	Grounding Busbar Kits, 19" (483mm) Lgth, 20 mounting holes, 5/8" (15.9mm) Hole Spacing.
СИВК	Bonding Cage Nut Kit.
RGTBSG-C	Bonding Screw, Green.

Part Number	Description
SRB19BLY	Strain Relief Bar, Extended, 2", Black.
TLBP1S-V	Tool-Less Blanking Panel, 1 RU, Square Hole.
TLBP1R-V	Tool-Less Blanking Panel, 1 RU, Round Hole.
TLBP2S-V	Tool-Less Blanking Panel, 2 RU, Square Hole.
TLBP2R-V	Tool-Less Blanking Panel, 2 RU, Round Hole.
CPAF1BLY	Filler Panel, 1 RU, Angled, Black.
CPAF2BLY	Filler Panel, 2 RU, Angled, Black.
FLBSIM-51	Blanking Shade for 4-51 Consecutive Rack Units on 19.00" Standard Rails, Black.
RSHLF	19" x 30" Rack Shelf for 4 Post Rack.
S1224-C	Threaded #12-24 Screw Rails for 2 Post Racks, 4 Post Racks, and Cabinets.
CNWS1224-C	12-24 Cage Nuts and Screws.
CNWSM6-C	M6 Screws with Cage Nuts.
R2PPDUB	Power Outlet Unit (POU) Bracket for 2 and 4 Post Racks.

Panduit"

Packaging

Color

Cabinets



2021201

E6412B2

Part Number

Net-Access™ Cabinets



E6212B1		60	0	12	1070	2	Black	Assembled on
E6412B2	6412B2		0	24	1070	2	Diach	Pallet
Part Number	Widtl (mi		Depth I (mm)		n. No. of Rack Units	Material	Color	Door Type
PanZone [®] Wall I	Mount C	abinet						
PZWMC12W	258 ((635)	258 (63	5) 23.8 (604.5)	12	Steel	Black	Window
Net-Verse™ Cal	binets							
DAE8212BF	31.5 ((800)	42.7	80.5				Front: Single Hinged
DAE6212B	23.6 ((600)	(1000)	(2045)	42	Steel	Black	Rear: Split Hinged

Nominal Depth

mm

Side Panels

Height (RU)

Nominal Width

mm

PZWMC12W



DAE6212B

Power Distribution Units (PDUs)

	Part Number	Amperage (A)	No. of Outlets	Plug Type	Length (m)	Color
	Basic					
	P12B34M	16	(12)C13			
P12B34M	P22B39M	16	(20)C13(2)C19	IEC 60309 2P+E 6h 16A	- 3	Disale
	P30B06M	32	(24)C13(6)C19		3	Black
P30B06M	P42B11M	32	(30)C13(12)C19	IEC 60309 2P+E 6h 32A		
	Intelligent					
	P24D40M	16	(20)C13, (4)C19	IEC 60309 2P+E 6h 16A		
P24D40M	P24D43M		(12)C13, (12)C19	IEC 60309 3P+N+E 6h 32A		
	P24D03M	32	(20)C13, (4)C19	IEC 60309 2P+E 6h 32A	3	Black
	P16D37M		(12)C13, (4)C19	IEC 60309 2P+E 6h 32A		

Security Devices



ALLEN

Part Number	Туре	Color	Number of Keys	
Blockout Devices				
PSL-DCJB	RJ45	Red		
PSL-DCJB-BL		Black	4	
PSL-DCJB-BU		Blue	Ι	
PSL-LCAB	LC Duplex Adapter	Red		
Fiber LC Connector Lo	ck-In Device			
FLCCLIW-X	Duplex Clip	International White	1	

PSL-DCJB

PSL-DCJB-BU



The second second	PSL-LCAB	LC Duplex Adapter		
	Fiber LC Connector Lock-In Device			
PSL-LCAB	FLCCLIW-X	Duplex Clip	Interr	
2				



Panduit Singapore Pte. Ltd. 60 Tuas Avenue 11 Singapore 639106

cs-ap@panduit.com 1-800-PANDUIT (Singapore) 1800 801 435 (Malaysia) 001 803 65 7571 (Indonesia) 001 800 65 6385 (Thailand)

www.panduit.com

©2021 Panduit Corp. ALL RIGHTS RESERVED. NKLC47--SA-ENG replaces NKLC43--SA-ENG 8/2021