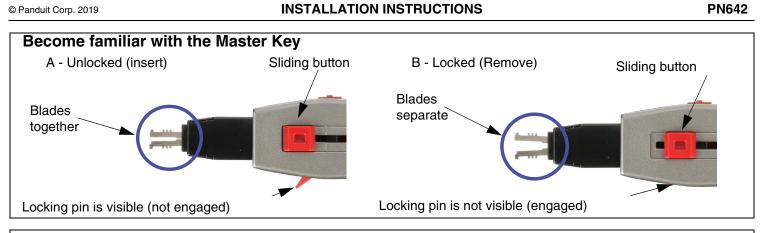


SMARTKEEPER USB TYPE "C" BLOCKOUT DEVICE

Part Number(s): SKUSBC



1. Installation

a) Insert device into Type C port, name tag should be facing upwards, press the lock button.



2. Removal


a) Key should be in unlocked position

b) Insert key into deviceOrient sliding button to be opposite the entrance slots on device




c) Lock the key by pressing the locking pin or sliding back the button





d) Remove device by pulling the key



e) Remove device from Key by pressing the Sliding Button forward into the unlocked position, and remove the device.

For Instructions in Local Languages and Technical Support:





E-mail: techsupport@panduit.com

Phone: 866-405-6654

Page 1 of 1