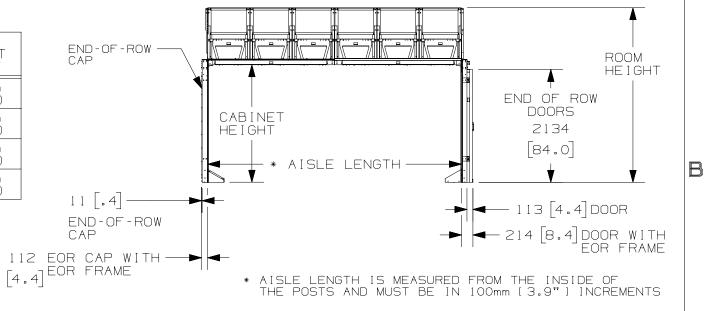


THIS COPY IS PROVIDED ON A RESTRICTED BASIS AND IS NOT TO BE USED IN ANY WAY DETRIMENTAL TO THE INTERESTS OF PANDUIT CORP.

## CABINET HEIGHT REQUIREMENTS


SET-UP	MIN CABINET HEIGHT	MAX CABINET HEIGHT
42 RU SET-UP	1956mm (77.0")	2062mm (81.2")
45 RU SET-UP	2089mm (82.2")	2197mm (86.5")
48 RU SET-UP	2223mm (87.5")	2329mm (91.7")
52 RU SET-UP	2400mm (94.5")	2507mm (98.7")




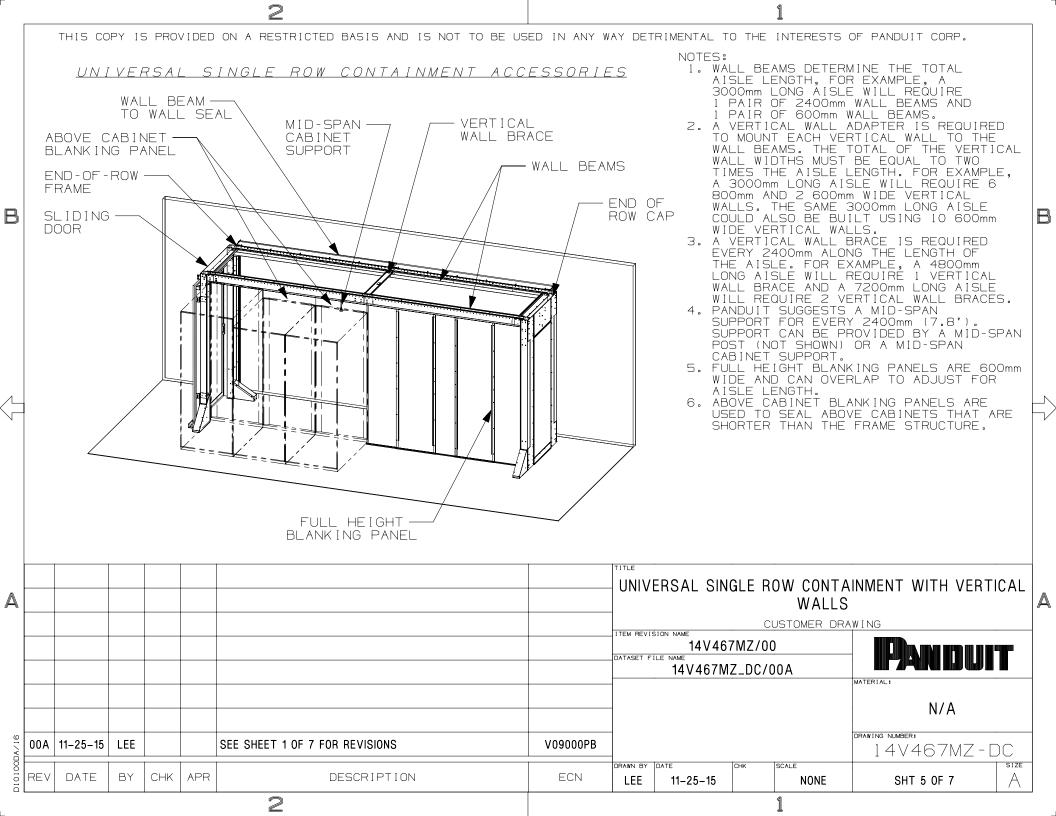
## ROOM HEIGHT COMPATIBILITY WHEN USING VERTICAL WALL SECTIONS

VERTICAL WALL STYLE		COMPATIBLE ROOM HEIGHTS USING 42 RU SET-UP	COMPATIBLE ROOM HEIGHTS USING 45 RU SET-UP	COMPATIBLE ROOM HEIGHTS USING 48 RU SET-UP	COMPATIBLE ROOM HEIGHTS USING 52 RU SET-UP
SHORT	MAX	2850mm (112.2")	2985mm (117.5")	3117mm (122.7")	3294mm (129.7")
406mm - 660mm (16" - 26")	MIN	2596mm (102.2")	2731mm (107.5")	2863mm (112.7")	3040mm (119.7")
MEDIUM 660mm - 965mm (26" - 38")	MAX	3155mm (124.2")	3289mm (129.5")	3421mm (134.7")	3599mm (141.7")
	MIN	2850mm (112.2")	2985mm (117.5")	3117mm (122.7")	3294mm (129.7")
TALL 965mm - 1676mm - (38" - 66")	MAX	3866mm (152.2")	4001mm (157.5")	4133mm (162.7")	4310mm (169.7")
	MIN	3155mm (124.2")	3289mm (129.5")	3421mm (134.7")	3599mm (141.7")

								UNIV	ERSAL SIN	GLE R	AINMENT WITH VERTICAL			
										С	USTOMER DRA	AWING		
								ITEM REVIS	14 V 467	7MZ/0	PANDUIT			
								14V467MZ_DC/00A						
r												MATERIAL:		
											N/A			
DA/16	00A	11-25-15	LEE			SEE SHEET 1 OF 7 FOR REVISIONS	V09000PB	Di				DRAWING NUMBER:		
D10100DA	REV	DATE	BY	CHK	APR	DESCRIPTION	ECN	DRAWN BY	11-25-15	CHK	NONE	SHT 2 OF 7		







2

THIS COPY IS PROVIDED ON A RESTRICTED BASIS AND IS NOT TO BE USED IN ANY WAY DETRIMENTAL TO THE INTERESTS OF PANDUIT CORP.

END-OF-ROW FRAME PART NUMBERS						
	42 RU SET-UP	CUSREFRT8**				
CONTAINMENT POD	45 RU SET-UP	CUSREFRT8**				
HE I GHT	48 RU SET-UP	CUSREFRT9**				
	52 RU SET-UP	CUSREFRT9**				

 WALL BEAM PART NUMBERS

 600mm
 700mm
 800mm
 2400mm

 SINGLE (1 EACH)
 CUWBSS06ST01\*\*
 CUWBSS07ST01\*\*
 CUWBSS08ST01\*\*
 CUWBSS24ST01\*\*

 PAIRS (2 EACH)
 CUWBPS06ST02\*\*
 CUWBPS07ST02\*\*
 CUWBPS08ST02\*\*
 CUWBPS24ST02\*\*

WALL BEAM-TO-WALL SEAL KIT PART NUMBERS									
	600mm	700mm	800mm	2400mm					
SINGLE (1 EACH)	CUSRWSK06**	CUSRWSK07**	CUSRWSK08**	CUSRWSK24**					

END-OF-ROW	END-OF-ROW SLIDING DOORS									
CONTAINMENT POD AISLE WIDTH										
RH OPENING	LH OPENING									
CUSR I SDRH××	CUSR1SDLH××									
NOTE: "xx" IN THE PAR "B1" FOR BLACK AND "S	T NUMBER DENOTES COLOR, I" FOR SILVER									

NOTE:
"\*\*" IN THE PART NUMBER DENOTES COLOR,
"B1" FOR BLACK AND "W1" FOR WHITE.

							UNIVERSAL SINGLE ROW CONTAINMENT WITH VERTICAL WALLS
							CUSTOMER DRAWING  14V467MZ/00  DATASET FILE NAME  14V467MZ_DC/00A  TAV467MZ_DC/00A
							N/A
- 1	A 11–25–15	LEE			SEE SHEET 1 OF 7 FOR REVISIONS	V09000PB	DRAWING NUMBER:  14V467MZ-DC
00101a	V DATE	BY	CHK	APR	DESCRIPTION	ECN	DRAWN BY DATE  LEE 11-25-15 CHK SCALE  NONE SHT 6 OF 7

	2												1						
		THIS COPY IS PROVIDED ON A RESTRICTED BASIS AND IS NOT TO BE USE										AY DETR	RIMENTAL TO	O THE INTE	ERESTS	OF PANDL	JIT CORF	)	
				l	/ERT I	CAL WALL A	ADAPTER	7 <i>5</i>		7									
						600mr	m	CUSRV	WA06**	1									
		VERTIC	CAL	WALL	. WID	TH 700mr	m	CUSRV	WA07**										
		800mm CUSRVWA08**																	
			V	'ERT I		WALL BRACE	:5												
	L				CUSF	RVWB**													
							VERTIC/	AL WAL	 LLS										
В									T ADJUSTN	MENT F									B
							· - 26		26 <b>"</b> - 3			- 66**							
		VERTIC	`AI				061162		2HAC06 I 2		C2HAC06								
		WALL		Н			071162		2HAC07 [ 2		C2HACO								
	800mm   C2HAC08I1626**   C2HAC08I2									**820	C2HAC08	313866	) * * <u> </u>						
	END-OF-ROW VERTICAL WALLS																		
		HE I GHT				6" - 26" CUSRVWER1626**						ABOVE CABINET BLANKING PANEL							
		ADJUST RANGE	MEN	Т		26" - 38"				_		CUTBPR0610HBN1							
		11//11/02			_ =	38** - 66**	CU	SRVWE	R3866**										
	Г						1 1 1 1 1 1 1 1 1 1 1 1 1 1 1 1 1 1 1 1				7	MID-SPAN SUPPORT POST						E)	
						<i>HE 16H 1 BL 1</i> -2 RU SET-L	FIGHT BLANKING PANELS  RU SET-UP CUFBPR4206HB**					CUSMPR52ST01**							'
		CONTA	T N IN AIT	-NIT		5 RU SET-L													
		POD I					RU SET-UP												
						52 RU SET-L			BPR5206HE					MID-SPAN CABINE					
	L													300mm		CUCMSS03ST01NC CUCMSS06ST01NC			
		NOTE:	IN T	HF F	PART	NUMBER DEN	NOTES (	COL OR					600mm	1		M55065	TOTNE		
		"B1"	FOR	BLAG	CK AI	ND "W1" FOR	RWHITE	E.	,										
												TITLE	DOAL OIN		CONTA		\A/IT!! \	/EDTIO 41	
A												UNIVE	RSAL SING			INIVIENT	WIIH	/ERTICAL	
<i>-</i>												+			WALLS	WIND			
												ITEM REVIS			MER DRA			<u> </u>	-
												DATASET FİL		7MZ/00			АГТ	ШТ	
													14V467M	Z_DC/00A		MATERIAL:			_
																	N/A		
																	IV/A		
04/16	00A	11-25-15	LEE			SEE SHEET 1 OF	7 FOR REV	ISIONS			V09000PB					DRAWING NUMBER		1Z - DC	
010100DA/16	REV	DATE	ВҮ	СНК	APR		DESCF	RIPTION	N		ECN	DRAWN BY D	11-25-15	CHK SCALE	NONE	SH	HT 7 0F 7	SIZE	
					1	2						1		1					