

TX6 PLUS Modular Plug T568B & T568A

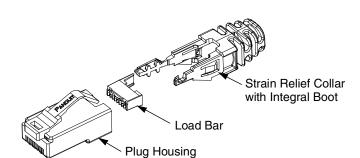
Part Number: SP688E-C

© Panduit Corp. 2021

INSTALLATION INSTRUCTIONS

PN649A

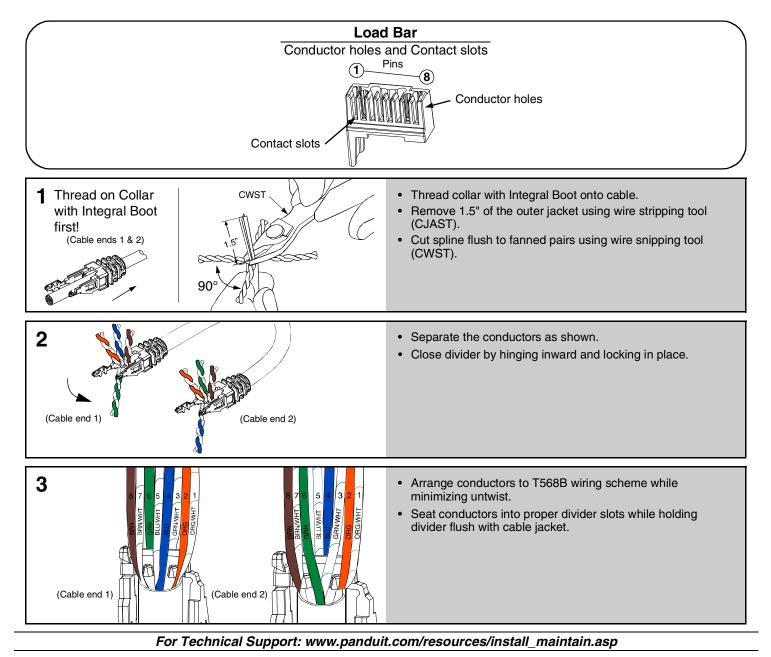
T568B Wiring Scheme



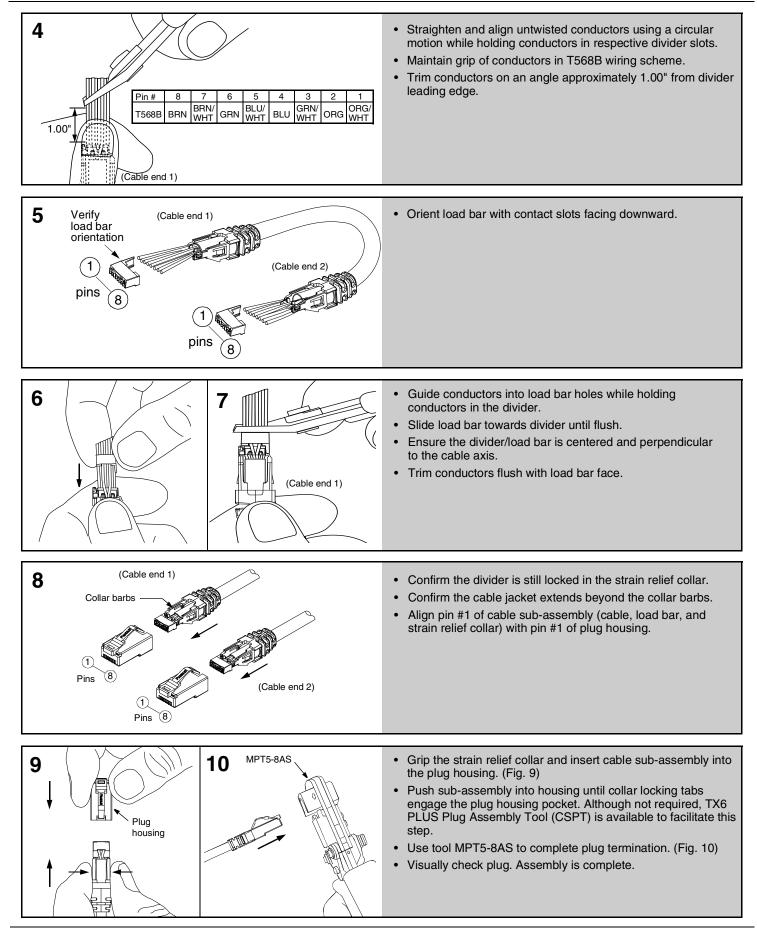
Pin #	8	7	6	5	4	3	2	1
T568B	BRN	BRN/ WHT	GRN	BLU/ WHT	BLU	GRN/ WHT	ORG	ORG/ WHT

Specifications

- Cable jacket diameter 0.225-0.250 in.
- 23-24 AWG stranded or solid conductor max. insulated diameter 0.036-0.042 in.
- Panduit recommends T568B wiring scheme for use with cable constructed with the brown pair opposing the orange pair.



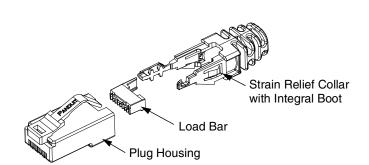
INSTALLATION INSTRUCTIONS



For Technical Support: www.panduit.com/resources/install_maintain.asp

PN649A

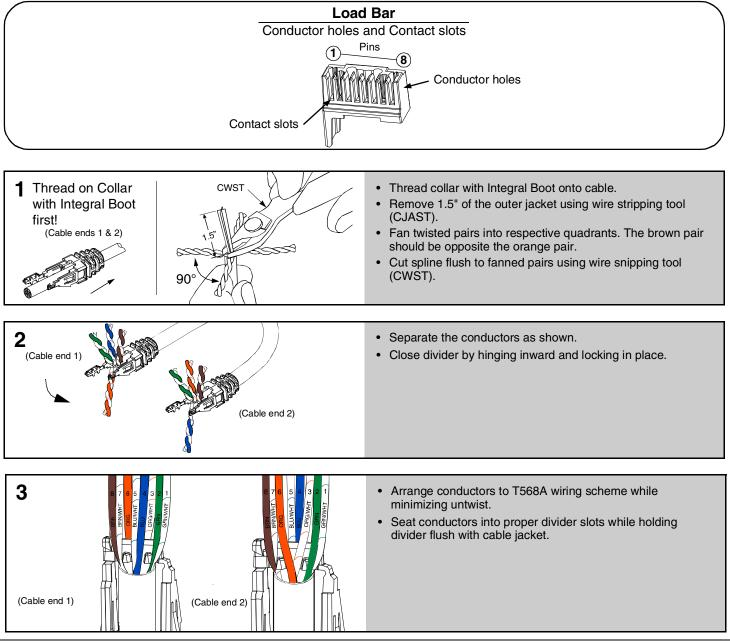
T568A Wiring Scheme



Pin #	8	7	6	5	4	3	2	1
T568A	BRN	BRN/ WHT	ORG	BLU/ WHT	BLU	ORG/ WHT	GRN	GRN/ WHT

Specifications

- Cable jacket diameter 0.225-0.250 in.
- 23-24 AWG stranded or solid conductor max. insulated diameter 0.036-0.042 in.
- Panduit recommends T568B wiring scheme for use with cable constructed with the brown pair opposing the orange pair.



For Technical Support: www.panduit.com/resources/install_maintain.asp

INSTALLATION INSTRUCTIONS

