# Pan-Steel<sup>®</sup> Stainless Steel Systems

Improved Productivity and Worker Safety for Bundling, Fastening, and Identification in Harsh Environments



When strength, vibration, radiation, weathering, corrosion and temperature extremes are a factor, the Pan-Steel<sup>®</sup> System provides strong, reliable solutions for use in indoor, outdoor, and direct burial applications. This guide provides an overview of key design considerations and applications for bundling, fastening, and permanent identification in harsh environments.

#### Introduction

Using this Guide	2
Pan-Steel <sup>®</sup> System	2-3
Applications	4-7
Key Selection Criteria	
Performance in Harsh Environments	8-9
Effective Identification	9
Strength for Application	10
Lowest Installed Cost	11
Workplace Safety and Abrasion Protection	11
Product Selection Guides	
Cable Ties	12–13
Installation Tools	13
Permanent Identification System	14
Compliance with Industry Standards	
Pan-Steel <sup>®</sup> System Approvals	15
Panduit Difference	
Complete Solution from Panduit	16



## APPLICATION GUIDE

Industrial **Oil Rigs** Refineries **Chemical Plants** Water Treatment **Facilities** Wind Farms Solar Nuclear Mining Ships **Submarines Cell Towers** Aerial Support Telecommunications Transportation **OEM** 



## Introduction

## **Using this Guide**

### **Applications**

This section includes product recommendations for typical applications, always verify product suitability based on your specific requirements and key selection criteria.

### **Key Selection Criteria**

Utilize material and strength charts to help select the Panduit products required to deliver superior performance in your application.

Select the appropriate tools to speed installation time, and take advantage of our lowest installed cost solutions.

Consider Panduit permanent identification solutions to help provide legibility in harsh environments; the complete system includes marker plates, tags and ties and is available for use with On-site Custom Marking Tools or through our Factory Custom Marking Service.

### **Selection Guides**

Organized by part number, use each chart to assist with your product selection.

## Pan-Steel<sup>®</sup> System

### **Reliable system performance:**

Delivers strength, long life and resistance to chemicals, vibration, radiation, weathering, and extreme temperatures.

### Increased job site safety:

Features rounded edges to prevent installer injury and damage to cable bundles or finished product.

### Lowest installed cost:

Includes reliable, ergonomic tooling and an innovative cable tie design to provide fast and reliable installation.

### Effectively identified workplace:

Offers the most comprehensive selection of on-site and factory custom marking products in the industry.

### **Standards compliance:**

Meets and exceeds the most stringent industry standards.



### **Stainless Steel Cable Ties**

This section includes product recommendations for typical applications, always verify product suitability based on your specific requirements and key selection criteria

#### **Retained Tension Ties**

Panduit retained tension ties deliver a durable, secure fastening solution for mechanical applications. The system delivers the highest retained tension in the industry, providing tight fastening of rigid materials in high vibration and harsh environments.

### **Stainless Steel Strapping**

Panduit coated and uncoated stainless steel strapping is the ultimate solution for large mechanical applications. The buckle design and installation tools offer a quick and safe installation.

### **Aluminum Cable Ties**

Panduit aluminum cable ties are used to bundle and identify cabling or secure aluminum marker plates and tags to cabling and devices. Aluminum cable ties are a lightweight, flexible bundling, and permanent identification solution.

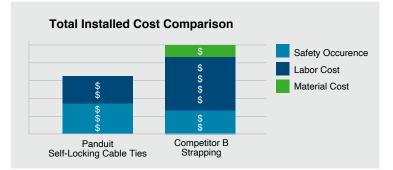
### **Permanent Identification**

The widest range of permanent identification solutions available includes stainless steel and aluminum cable ties, marker plates and tags in a variety of shapes and sizes. Factory custom marking service delivers embossed or laser etched identification. On-site marking tools are excellent for quick and easy identification in the field.

### **Installation Tools**

Panduit cable ties and industry leading installation tools work together to provide repeatable high performance at the lowest installed cost. Ergonomic tools are available for low, medium, and high volume applications. Reliability is designed into every tool.

## Strong, safe, and reliable solutions for long service life and lowest installed cost in harsh environments



Panduit stainless steel cable ties and permanent identification solutions can deliver a useable life greater than 30 years. The combined value of material cost, labor savings, and improved safety results in the lowest total installed cost.





## **Applications**

Panduit offers a wide variety of metal cable bundling, mechanical fastening, and permanent identification solutions to meet your specific application requirements. Common applications include:

## **Cable Tray, Outdoor**

**Oil Rigs, Refineries** 

**Description:** Electrical or Communication Cabling secured to cable tray in harsh environment.

**Selection Criteria:** Resistance to extreme temperatures, chemicals, salt-water spray, ultra-violet light.

#### **Product Recommendations:**

- For Horizontal, Stainless Steel Cable Tray Use Uncoated Heavy 316 Stainless Steel Metal Locking Tie
- For Vertical, Stainless Steel Cable Tray Use Uncoated Extra-Heavy 316 Stainless Steel Metal Locking Tie
- For Horizontal, Aluminum Cable Tray Use Coated Heavy 316 Stainless Steel Metal Locking Tie
- For Short Circuit up to 112kA Use Metal Locking Ties or MS75 Metal Strapping

### **Cable Tray, Indoor**

### Ships, Submarines, Chemical Plants, Industrial Facilities

**Description:** Electrical or Communication Cabling secured to cable tray in harsh environment.

**Selection Criteria:** Resistance to extreme temperatures, chemicals, vibration, and shock.

#### **Product Recommendations:**

- For Horizontal, Stainless Steel Cable Tray Use Uncoated Heavy 316 Stainless Steel Metal Locking Tie
- For Vertical, Stainless Steel Cable Tray Use Uncoated Extra-Heavy 316 Stainless Steel Metal Locking Tie
- For Horizontal, Aluminum Cable Tray –
  Use Coated Heavy 316 Stainless Steel Metal Locking Tie
- For Short circuit up to 71.5kA Use Super-Heavy Double Loop 316 Stainless Steel Metal Locking Tie
- Cushion Sleeving available for military applications
- For Short Circuit up to 112kA Use Metal Locking Ties or MS75 Metal Strapping

### **Instrument Tubing**

### Oil Rigs, Refineries, Chemical Plants, Industrial Facilities

Description: Instrument tubing secured to pipe or rail inharsh environment.

**Selection Criteria:** Retained tension, resistance to extreme temperatures, chemicals, salt-water spray, ultra-violet light.

#### **Product Recommendations:**

• Coated 1/2" Wide (12.7mm) 316 Stainless Steel Custom Length Strapping





## **Pipe Insulation**

### Chemical Plants, Refineries, Industrial Facilities

Description: Secure metal shield over pipe insulation.

Selection Criteria: Resistance to extreme temperatures, chemicals, ultra-violet light.

#### **Product Recommendations:**

• Uncoated Extra-Heavy 15, 304 Stainless Steel Metal Locking Tie



### **Rubber Steering Rack Boot**

Trucks, Autos

Description: Securing CV boots or steering rack boots on vehicles.

**Selection Criteria:** Resistance to high temperatures, salt spray and chemicals, retained tension, liquid tight seal.

#### **Product Recommendations:**

 Standard or Light-Heavy 360° Radial Seal 304 Stainless Steel Retained Tension Tie

### **Heat Shields**

### Motorcycles, Trucks, Autos, Aircraft

Description: Secure heat shields on engines.

**Selection Criteria:** Retained tension, resistance to extreme temperatures, thermal expansion, salt spray, chemicals.

#### **Product Recommendations:**

• Standard, Light-Heavy, or Heavy 304 Stainless Steel Retained Tension Tie





### **Aerial Support**

### Railway, Power, and Communication Lines

**Description:** Electrical or Communication Cabling secured to support structure.

**Selection Criteria:** Resistance to extreme temperatures, chemicals, ultra-violet light.

#### **Product Recommendations:**

- Uncoated Heavy or Extra-Heavy 304 Stainless Steel Metal Locking Tie
- Stackable spacers available



### **Cable Identification**

*Cell Towers, Oil Rigs, Ships, Submarines, Industrial Facilities, Mining* 

**Description:** Electrical or Communication Cabling secured to support structure and identification.

Selection Criteria: Resistance to extreme temperatures, ultra-violet light.

#### **Product Recommendations:**

- 304 Stainless Steel Marker Plate (Embossed)
- Aluminum Marker Plate (Embossed)
- Uncoated Heavy 304 Stainless Steel Metal Locking Tie
- Aluminum Metal Locking Tie



### **Pipe Identification**

Water Treatment Facilities, Refineries, Chemical Plants, Industrial Facilities

**Description:** Securing stainless steel or aluminum tags onto valve, conduit, pipe, cable.

**Selection Criteria:** Resistance to chemicals, extreme temperatures, ultra-violet light.

#### **Product Recommendations:**

- 304 Stainless Steel Marker Plate
- Standard, Light-Heavy, or Heavy 304 Stainless Steel Metal Locking Tie

6

## **Valve Identification**

Industrial Facilities

Description: Securing stainless steel or brass tags to valve.

Selection Criteria: Resistance to extreme temperatures, ultra-violet light.

**Product Recommendations:** 

- Brass Marker Tag
- Standard 304 Stainless Steel Metal Locking Tie



### Sign and Signal Mounting

Description: Securing signs to outdoor poles.

Selection Criteria: High strength and secure installation.

#### **Product Recommendations:**

MS75 Strapping System

### **Telecommunications Backbone**

### **Commercial Building**

Description: Bundling Fiber Optic Cabling to aluminum cable tray.

Selection Criteria: Strength, cable protection and corrosion resistance.

#### **Product Recommendations:**

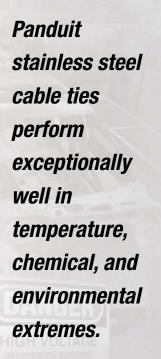
• Coated Heavy 316 Stainless Steel Metal Locking Tie (apply at lowest tension setting)







7



## **Key Selection Criteria**

Variables such as exposure to extreme temperatures, salt spray, and weather have differing effects on the performance of stainless steel and aluminum. Each of these factors contributes to the useful life of a cable tie, marker plate, or tag. Use the following sections as a guide to select the optimum Pan-Steel® Solution for your application.

- Performance in harsh environments
- Strength for application
- Workplace safety and abrasion protection
- Lowest installed cost
- Effective identification
- Compliance with industry standards

## **Performance in Harsh Environments**

### **Materials**

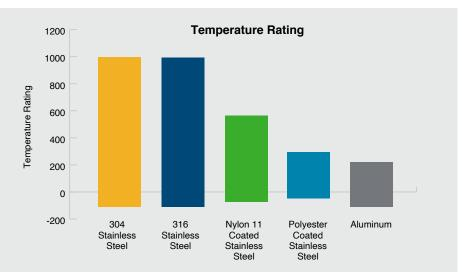
**Stainless steel:** Recommended for harsh environment and general purpose applications where strength and/or resistance to severe conditions are required.

**Aluminum:** Recommended in applications where light weight and flexibility are required. It is also well suited for use with aluminum cable tray to avoid corrosion from dissimilar metals.

Material	Loop Tensile Strength	UV Resistance	Extreme Temps	Salt Spray	Chemicals	Contact with Aluminum	Flammability
304 Stainless Steel	Best	Best	Best	Good	Better	Not Recommended	None
316 Stainless Steel	Best	Best	Best	Best	Best	Not Recommended	None
Coated 316 Stainless Steel	Better	Good	Better	Good	Good	Best	UL94V-2
Aluminum	Good	Best	Good	Good	Good	Best	None

### **Material Selection for Temperature Resistance**


The following are recommended operating temperature ranges for stainless steel and aluminum. The operating temperature for uncoated and coated stainless steel is -112°F (-80°C) to 1,000°F (538°C) (Uncoated), -76°F (-60°C) – 572°F (300°C) (Nylon) and -40°F (-40°C) to 302°F (150°C) (Polyester). The operating temperature for Aluminum is -112°F (-80°C) to 212°F (100°C).



8

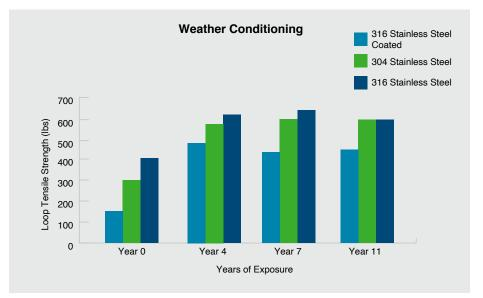
## Material Selection for Salt Spray Resistance

Panduit cable ties were subjected to salt spray testing for 2,000 hours at 95°F (35°C). Both materials showed no signs of corrosion. The 316 Stainless Steel had trace surface staining and is recommended for mission critical applications. The 304 Stainless Steel had moderate surface staining and is recommended for general applications.



### **Material Selection for Weather Exposure**

Panduit cable ties were exposed to weather for prolonged lengths of time outside our manufacturing facility in Illinois, USA, without loss of performance or signs of corrosion. Loop tensile strength increased from year one to year four and remained stable over time.



## **Effective Identification**

Panduit offers the broadest range of permanent identification solutions in the industry to withstand and provide legibility in harsh environments. Safe, quick, and easy to install, permanent identification solutions include stainless steel and aluminum marker plates, tags, marking tools, and ties to deliver improved productivity and workplace safety.

On-site Custom Marking Tools provide portability for permanent identification and demand. Panduit also offers a Factory Custom Marking Service for embossed or laser etched marker plates, tags, and ties to speed installation time and reduce labor costs. This global custom marking service provides rapid response and quick product availability to keep projects on schedule and within budget.

#### **Split Mandrel**

The split mandrel test fixture is used to measure loop tensile strength and retained tension of an installed cable tie.

**Loop Tensile Strength** 

**MLT Ties and Strapping** 

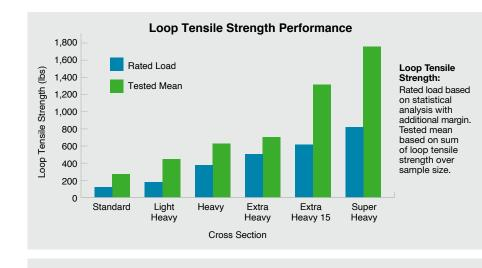
**Retained Tension** 

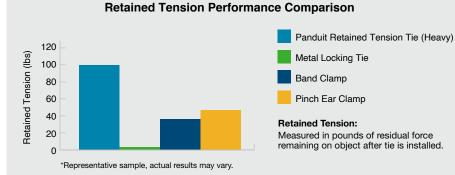
MRT and MRS Ties

**Rotational Torque** 

## **Strength for Application**

Cable tie design, material selection, and installation tooling determine the resulting strength of a system. Use the following table as a guide to determine the strength of various Panduit stainless steel cable ties and strapping for your applications.



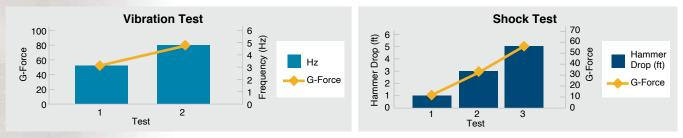


**Rotational Torque** 9 8 7 Torque (ft-lbs) **Rotational torque:** 6 Measured in pounds of 5 force required to cause deflection of the tie or 4 strapping when applied to a non-resistant object. 3 2 1 0 Panduit MRT Tie Competitor Punch **Competitor Pinch** Style Cable Tie Ear Clamp

## Vibration and Shock:

MRT and MRS Ties

Electrical cables were secured to cable tray using Panduit stainless steel cable ties. The cable assemblies were subjected to multiple levels of severe vibration and shock loading. No damage occurred to the cable ties or cable insulation jacket, which prevented short circuits from occurring.



## **Lowest Installed Cost**

Factors that influence installation time include assembly time, thread force, and reliability of tooling. Panduit tools and ties combine to speed installation time and deliver the lowest installed cost. Use the following tables as a guide to select Pan-Steel<sup>®</sup> solutions and tooling.

### Reliability

The following is an example of Life Cycle Comparison Data demonstrating the superiority of Panduit tooling, with a very low failure rate, versus a leading competitor. Life Cycle Performance may vary depending on environment and use.

### Controlled Tension Installation Tool Life Cycle Comparison



Competitor B



Manufacturer

Panduit

12

10

8

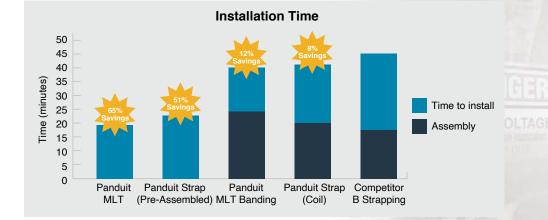
6 4 2

0

Thread Force (lbs)

## **Thread Force**

Thread force is the measurement of force required to insert the end of a cable tie into the head. Panduit cable ties feature low thread force for extremely fast installation, improved productivity, and worker safety.



## Assembly Time

Panduit ties, strap, and banding are fast to assemble and install versus standard banding.


## **Workplace Safety and Abrasion Protection**

Panduit stainless steel solutions feature fully rounded edges and a flush cutoff to protect the bundle from abrasion during and after installation. Both of these features are also critical to ensuring worker safety.

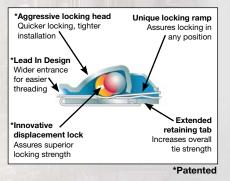
On the job injuries due to laceration caused by a sharp edge or poor cut-off have several associated costs. The Occupational Health and Safety Organization (OSHA) reports that dollars spent on direct injuries are a fraction of the total costs of a lost time incident, other costs incudes:

- Productive time lost by an injured employee and impacted supervisors
- · Cost of continuing all or part of the employee's wages
- Increased workers' compensation insurance rates
- Time to hire or to retrain other individuals to replace the injured worker
- Time and cost for repair or replacement of any damaged equipment or materials
- · Clean up and start up of operations interrupted by the accident

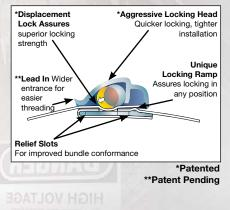
The costs associated with these factors can approach \$10,000 per laceration.



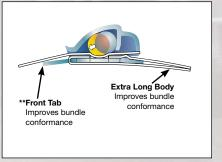
### Pan-Steel<sup>®</sup> Stainless Steel Ties Self-Locking Head Construction



### Retained Tension Ties (MRT and MRS Series)



Additional Features of 360° Radial Seal Retained Tension Ties (MRS Series Only)



\*\*Patent Pending

## **Product Selection Guides**

## **Cable Ties**

Variables such as chemical concentration, temperature, stress and ultra-violet light have differing effects on stainless steel. Each of these factors contributes to the useful life of a cable tie or tag.

Cable tie selection depends on the resiliency of the object in your application. MLT ties are ideally suited for resilient Cable Bundling Applications. MRT application ties, MRS ties and strapping are recommended for non-resilient MechanicalFastening Applications.

Use the following table as a guide to select the appropriate tie for your applications.

		Lei	ngth	Wi	dth	Min. Loop Tensile Strength		
Part Number	Material	in	mm	in	mm	lbs	Ν	Application
Stainless Steel Standard Cross S		ng Cal	ole Ties	5				1
MLT2S-CP	304SS	7.9	201	0.18	4.6	200	890	Identification
MLT2S-CP316	316SS	7.9	201	0.18	4.6	200	890	Identification, extra corrosion resistance
MLT4S-CP	304SS	14.3	362	0.18	4.6	200	890	Identification
MLT4S-CP316	316SS	14.3	362	0.18	4.6	200	890	Identification, extra corrosion resistance
Heavy Cross Sect	ion			1				
MLT2H-LP	304SS	7.9	201	0.31	7.9	450	2000	General Purpose, Aerial support, Identification
MLT2H-LP316	316SS	7.9	201	0.31	7.9	450	2000	Cable tray (indoors/outdoors)
MLT4H-LP	304SS	14.3	362	0.31	7.9	450	2000	General Purpose, Aerial support, Identification
MLT4H-LP316	316SS	14.3	362	0.31	7.9	450	2000	Cable tray (indoors/outdoors)
Extra-Heavy Cros	s Section							
MLT4EH-LP	304SS	17.1	434	0.50	12.7	600	2670	Aerial support, Cable tray (indoors/outdoors)
MLT4EH-LP316	316SS	17.1	434	0.50	12.7	600	2670	Cable tray (indoors/outdoors)
MLT6EH-LP	304SS	23.4	594	0.50	12.7	600	2670	Aerial support, Cable tray (indoors/outdoors)
MLT6EH-LP316	316SS	23.4	594	0.50	12.7	600	2670	Cable tray (indoors/outdoors)
Extra-Heavy 15 C	1	-	754	0.50	10.7	700	0445	
MLT8EH15-LP	304SS	29.7	754	0.50	12.7	700	3115	Pipe insulation
MLT12EH15-Q	304SS	42.2	1072	0.50	12.7	700	3115	Pipe insulation
Super-Heavy Cros MLT4SH-LP316	316SS	17.1	434	0.63	15.9	900	4005	Chink card Cable Dundling
MLT6SH-LP316	31655 31655	23.4	434 594	0.63	15.9	900	4005	Shipboard Cable Bundling Shipboard Cable Bundling
MLT6DSH-Q316	316SS	41.5	1054	0.63	15.9	1200	5340	Double Loop short circuit – up to 71.5kA
MLT8DSH-Q316	316SS	53.5	1359	0.63	15.9	1200	5340	Double Loop short circuit – up to 71.5kA
Stainless Steel Heavy Cross Sect		ensio	n Ties					
MRT2H-L4	304SS	11.3	287	0.31	7.9	400	1780	Heat Shields and General Mechanical
MRT4H-L4	304SS	17.6	447	0.31	7.9	400	1780	Heat Shields and General Mechanical
Stainless Steel Standard Cross S		I Seal	Retain	ed Ter	ision 1	lies		
MRS4S-C4	304SS	18.5	470	0.18	4.4	180	800	Rubber Boots, Hoses
Pan-Alum <sup>®</sup> Alur Heavy Cross Sect	ninum Self	-Lock	ing Cab	ole Tie	s			
MLT1H-LPAL	Aluminum	5.5	140	0.31	7.9	50	222	Identification
MLT2H-LPAL	Aluminum	7.9	201	0.31	7.9	50	222	Identification
MLT4H-LPAL	Aluminum	14.3	362	0.31	7.9	50	222	Identification

Refer to tool selection guide on page 13 for recommended tool.


Representative offering only, consult www.panduit.com for complete listing of products.

## **Cable Ties** (continued)

		Ler	ngth	Wi	dth	Min. Loop Tensile Strength		
Part Number	Material	in	mm	in	mm	lbs	N	Application
Fully Coated Stain Standard Cross Sec		Self-L	.ockin	g Cab	le Ties	5		
MLTFC2S-CP316	Coated 316SS	7.9	201	0.18	4.6	100	445	Cable tray (indoor/ outdoor), Telco backbone
MLTFC4S-CP316	Coated 316SS	14.3	362	0.18	4.6	4100	445	Cable tray (indoor/ outdoor), Telco backbone
Heavy Cross Section	n							
MLTFC2H-LP316	Coated 316SS	7.9	201	0.31	7.9	250	1112	Cable tray (indoors/outdoors)
MLTFC4H-LP316	Coated 316SS	14.3	362	0.31	7.9	250	1112	Cable tray (indoors/outdoors)
Extra-Heavy Cross	Section							
MLTFC4EH-LP316	Coated 316SS	17.1	434	0.50	12.7	300	1335	Shipboard Cable Bundling
MLTFC6EH-LP316	Coated 316SS	23.4	594	0.50	12.7	300	1335	Shipboard Cable Bundling
Super-Heavy Cross	Section							
MLTFC4SH-LP316	Coated 316SS	17.1	434	0.63	15.9	450	2000	Shipboard Cable Bundling
MLTFC6SH-LP316	Coated 316SS	23.4	594	0.63	15.9	450	2000	Shipboard Cable Bundling
<b>Discrete and Cust</b>	tom Length	Strap	ping a	and Lo	oose F	Piece He	ead	
MS8W75T30-Q6	316SS	32.7	831	0.75	19.1	2400	10656	Sign and Signal Mounting
MS10W75T30-Q6	316SS	39.0	991	0.75	19.1	2400	10656	Sign and Signal Mounting
MSCNW50T15-QR6	Coated 316SS	82.5 Ft.	25.0 m	0.50	12.7	700	3115	Instrument tubing
MSBW50-C6	316SS	N/A	N/A	N/A	N/A	N/A	N/A	Instrument tubing
Cushion Sleeve								
PCSSH-B-CR	Neoprene	100 Ft.	30.5 m	0.91	23.1	N/A	N/A	Cable tray (indoor/outdoor) military applications
PCSLSH-B-CR	TPE Low Smoke Halogen- Free and Flame Retardant	100 Ft	30.5	1.05	26.5	N/A	N/A	Cable tray (indoor/outdoor) military applications

Panduit stainless steel cable ties and tooling deliver safe, fast, and reliable installations.

**Pan-Steel® Stainless** Steel Strapping Unique Locking Methods\*



The buckle design and tension controlled installation tool offers a quick and safe installation for all harsh environments.

MTRTH

ST2MT



Installat	tion '	Tools



PPTMT



PBTMT

Representative offering only, consult www.panduit.com for complete listing of products.

GS4MT-E



RT2HT

**RT2HTN** 

Part Number	Tie/Strap Size	Best for Annual Usage	Controlled Tension	Cut-off	Manual/ Powered	Time to Install
<b>PPTMT</b>	Standard, Light-Heavy, Heavy, MLT	Over 50,000	Yes	Auto Cut-Off	Powered	Best
PBTMT	Heavy, Extra-Heavy, Super- Heavy, MLT	Over 50,000	Yes	Auto Cut-Off	Powered	Best
GS4MT-E	Standard, Light-Heavy, Heavy, MLT	Under 50,000	Yes	Auto Cut-Off	Manual	Better
RT2HT	Extra-Heavy and Super-Heavy, MLT	Under 50,000	Yes	Lever Cut-Off	Manual	Better
RT2HTN	Extra-Heavy and Super-Heavy, MLT	Under 50,000	Yes	Narrow Nose Lever Cut-Off	Manual	Better
ST2MT	Standard, Light-Heavy, Heavy, Extra Heavy, MLT	Under 10,000	No	Twist Cut-Off	Manual	Better
MTRTH	Heavy, MRT/MRS	Under 50,000	Yes	Lever Cut-Off	Manual	Good
BT2HT	3/8, 1/2 and 5/8 Wide Strapping	Under 50,000	Yes	Auto Cut-Off	Manual	Good
BT75SDT	3/4, Wide Strapping	Under 50,000	No	Lever Cut-Off	Manual	Good

\*Contact customer service for high volume applications.

Panduit permanent identification solutions offer flexibility and long service life.



PES400

## **Panduit Permanent Identification System**

			Length		Width		Max. 3/16" (4.77mm) Characters	Max.	Recommended Tie Cross Section	
Part Number	Material	Color	in	mm	in	mm	per Line	Lines	Standard	Heavy
Metal Marker P Stainless Steel M			le Tie	Install	ation					
MMP350-C	304SS	Natural	3.50	89.0	0.75	19.0	23	3	Х	
MMP350-C316	316SS	Natural	3.50	89.0	0.75	19.0	23	3	х	
MMP350H-C	304SS	Natural	3.50	89.0	0.75	19.0	20	3		х
MMP350H-C316	316SS	Natural	3.50	89.0	0.75	19.0	20	3		Х
MMP350W38-C	304SS	Natural	3.50	89.0	0.38	10.0	20	1	Х	
MMP350W38-C316	316SS	Natural	3.50	89.0	0.38	10.0	20	1	Х	
MMP172-C	304SS	Natural	1.72	44.0	0.75	19.0	8	3	Х	
MMP172-C316	316SS	Natural	1.72	44.0	0.75	19.0	8	3	Х	
MMP172W38-C	304SS	Natural	1.72	44.0	0.38	10.0	8	1	Х	
MMP172W38-C316	316SS	Natural	1.72	44.0	0.38	10.0	8	1	Х	
Aluminum Marke	Plates	·								
MMP350HW54-MAL	Aluminum	Natural	3.50	89.0	0.54	13.7	16	2		Х
Metal Tags – Si Stainless Steel Ta		e Tie In	stalla	tion						
MT350-C	304SS	Natural	3.50	89.0	0.75	19.0	26	3	Х	
MT350-C316	316SS	Natural	3.50	89.0	0.75	19.0	26	3	Х	
MT172-C	304SS	Natural	1.72	44.0	0.75	19.0	10	3	Х	
MT172-C316	316SS	Natural	1.72	44.0	0.75	19.0	10	3	Х	
MT1D-Q	304SS	Natural	1.00*	25.0**	N/A	N/A	5	1	Х	
MT150D-Q	304SS	Natural	1.50*	38.0**	N/A	N/A	5, 6, 5	3	Х	
Brass Tags							-			
MTB150D-Q	Brass	Brass	1.50*	38.0*	N/A	N/A	5, 6, 5	3	Х	

\*Diameter (In.) \*\*Diameter (mm).

Representative offering only, consult www.panduit.com for complete listing of product.

## **On-Site Custom Marking Tools**

Part Number	Hand or Tabletop	Volume	Marking Type	Marker Materials	Character Fonts
<u>MEHT187</u>	Hand	Low	Embossing	Metal Tape: Stainless Steel, Aluminum	3/16 (4.77mm)
<u>MIM094</u>		Medium	Indenting	Marker Plates or Tags:	3/32 (2.38mm)
<u>MIM125</u>	Tabletop			Stainless Steel,	1/8 (3.18mm)
<u>MIM187</u>				Aluminum, Brass	3/16 (4.77mm)
PES400	Tabletop	High	Embossing	Marker Plates: Stainless Steel, Aluminum	3/16 (4.77mm)

## **Compliance with Industry Standards**

Panduit stainless steel cable ties, strapping, and installation tools meet and exceed the most stringent industry standards. Refer to the following chart for approvals and corresponding products. Contact Panduit for additional information and approvals.

## **Pan-Steel® System Approvals**



Logo (Symbol)	Agency	Spec/Approval	Requirement	Applicable Products	
LISTED	Underwriters Laboratories, Inc.	Listing E56854	Dimensional, tensile, temp., cycling, humidity	All coated and uncoated MLT ties. All MS straps uncoated and nylon coated	
CE	Conformite European	Low Voltage Directive 2014/35/EU MLT cable ties and MS straps also meet the requirements from EN62275 Type 2	CE Marking is required for products sold within the European Union. CE Marking Directives specify the minimum performance of these products. Applying the CE mark signifies compliance with essential requirements of specific directives	All MLT and MS straps	
ABS	Amer. Bureau of Shipping	Cert. # 18-HS1810323-PDA	Mechanical	All coated and uncoated MLT ties. All MS straps uncoated and nylon coated	
	Bureau Veritas	Cert. # 05968/F0BV	Material specification, dimensional, visual	All coated and uncoated MLT ties. All MS Straps uncoated and nylon coated	
AND AND AROUTED AROOL	Det Norske Veritas and	Cert. # TAE000013M	Salt mist test, tensile test, accelerated aging,	All coated and uncoated MLT stainless steel ties	
DNV-GL DNVGLCOM/AF	Germanischer Lloyd	Cert. # TAE000013N	vibration tests, Mechanical	All coated and uncoated MS stainless steel straps	
APPROVED	Lloyd's Register of Shipping	Cert. # 15/60006(E3)	Material specification, tensile test, vibration tests	All coated and uncoated stainless steel MLT ties and MS straps	
	SAE Int'l formerly US MIL	AS23190 standard AS23190/3 specification	Dimensional, visual, vibration, temp. cycling, immersion	MLT-S and MLT-H ties in 304 and 316 material	
<b>1</b>	US Coast Guard	File No. 16703/46	Mechanical	MLT-H series cable ties	
	SAE Int'I formerly US MIL	AS81306 MS90387-3	Mechanical	GS4MT-E installation tools	
	Russian Maritime	17.00775.315	Mechanical	All MLT ties and MS straps	
UK CA	UK Conformity Assessed	Low Voltage Directive 2014/35/EU MLT cable ties and MS straps also meet the requirements from BS IEC EN 62275 (Type 2)	The UKCA (UK Conformity Assessed) marking is a UK product marking that is used for goods being placed on the market in Great Britain (England, Wales and Scotland).	All MLT ties and MS straps	

Panduit® Pan-Steel® Stainless Steel Systems meet and exceed the most stringent industry standards.

www.panduit.com 15

# PANDUIT

- Industrial
- Oil Rigs
- Refineries
- Chemical Plants
- Water Treatment Facilities
- Wind Farms
- Solar
- Nuclear
- Mining
- Ships
- Submarines
- Cell Towers
- Aerial Support
- Telecommunications
- Transportation
- OEM

WORLDWIDE SUBSIDIARIES AND SALES OFFICES

Panduit Canada Markham, Ontario cs-cdn@panduit.com Phone: 800.777.3300

Panduit Europe Ltd. London, UK cs-emea@panduit.com Phone: 44.208.601.7200

Panduit Singapore Pte. Ltd. Republic of Singapore cs-ap@panduit.com Phone: 65.6305.7575

Panduit Japan Tokyo, Japan cs-japan@panduit.com Phone: 81.3.3767.7011

Panduit Latin America Guadalajara, Mexico cs-la@panduit.com

Phone: 52.33.3777.6000 Panduit Australia Pty. Ltd. Victoria, Australia cs-aus@panduit.com Phone: 61.3.9794.9020

For a copy of Panduit product warranties, log on to www.panduit.com/warranty

For more information Visit us at www.panduit.com

Contact Customer Service by email: cs@panduit.com or by phone: 800-777-3300

©2021 Panduit Corp. ALL RIGHTS RESERVED. Printed in the U.S.A. SSAG9--SA-ENG Replaces SSAG06--SA-ENG 9/2021

## **Panduit Difference**

At Panduit, servicing customers is a top priority. Our world-class sales force and comprehensive customer service and technical support provide dedicated and market-focused expertise to assist you in evaluating, designing, implementing, and purchasing the products and services you need to solve your unique business challenges.

Customers count on the Panduit service advantage and global product availability to keep their projects on schedule and on budget. Whether you need product information, on-site application guidance, answers to technical questions, or a referral to one of our best-in-class partners, Panduit representatives are highly trained to provide the required assistance.

The Panduit website (www.panduit.com) provides access to interactive roadmaps, design tools, product specifications, technical guides and extensive downloads to help you select, design, and install Panduit solutions. The website also helps you connect with local Panduit service experts and distributors.

## **Complete Solutions from Panduit**

Panduit harsh environment solutions include the Pan-Steel<sup>®</sup> System, power and grounding connectors, identification and safety, abrasion protection, heat shrink, wiring duct, industrial ethernet, and cable tie solutions. These solutions feature Panduit world-class quality, rigorously tested to deliver the highest performance, and lowest total cost of ownership.



Stainless Steel System



**Power Connectors** 



**Grounding System** 



Identification and Safety



**Abrasion Protection** 



Heat Shrink







**Industrial Ethernet** 



Cable Ties